

Product datasheet for RC205337L2

OriGene Technologies, Inc.

9620 Medical Center Drive, Ste 200 Rockville, MD 20850, US Phone: +1-888-267-4436 https://www.origene.com techsupport@origene.com EU: info-de@origene.com CN: techsupport@origene.cn

VILIP1 (VSNL1) (NM 003385) Human Tagged Lenti ORF Clone

Product data:

Product Type: Expression Plasmids

Product Name: VILIP1 (VSNL1) (NM_003385) Human Tagged Lenti ORF Clone

Tag: mGFP Symbol: VILIP1

Synonyms: HLP3; HPCAL3; HUVISL1; VILIP; VILIP-1

Mammalian Cell None

Selection:

Vector: pLenti-C-mGFP (PS100071)

E. coli Selection: Chloramphenicol (34 ug/mL)

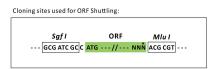
ORF Nucleotide

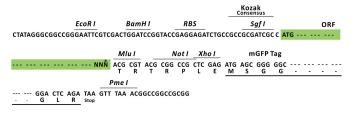
The ORF insert of this clone is exactly the same as(RC205337).

Sequence:

Restriction Sites: Sgfl-Mlul

Cloning Scheme:





 $[\]ensuremath{^*}$ The last codon before the Stop codon of the ORF.

ACCN: NM_003385

ORF Size: 573 bp



VILIP1 (VSNL1) (NM_003385) Human Tagged Lenti ORF Clone - RC205337L2

OTI Disclaimer: The molecular sequence of this clone aligns with the gene accession number as a point of

reference only. However, individual transcript sequences of the same gene can differ through naturally occurring variations (e.g. polymorphisms), each with its own valid existence. This clone is substantially in agreement with the reference, but a complete review of all prevailing

variants is recommended prior to use. More info

OTI Annotation: This clone was engineered to express the complete ORF with an expression tag. Expression

varies depending on the nature of the gene.

Components: The ORF clone is ion-exchange column purified and shipped in a 2D barcoded Matrix tube

containing 10ug of transfection-ready, dried plasmid DNA (reconstitute with 100 ul of water).

Reconstitution Method: 1. Centrifuge at 5,000xg for 5min.

2. Carefully open the tube and add 100ul of sterile water to dissolve the DNA.

3. Close the tube and incubate for 10 minutes at room temperature.

4. Briefly vortex the tube and then do a quick spin (less than 5000xg) to concentrate the liquid

at the bottom.

5. Store the suspended plasmid at -20°C. The DNA is stable for at least one year from date of

shipping when stored at -20°C.

RefSeq: <u>NM 003385.4</u>

 RefSeq Size:
 2014 bp

 RefSeq ORF:
 576 bp

 Locus ID:
 7447

 UniProt ID:
 P62760

Cytogenetics: 2p24.2 Domains: EFh

Protein Families: Druggable Genome

MW: 22.1 kDa

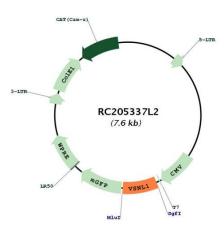
Gene Summary: This gene is a member of the visinin/recoverin subfamily of neuronal calcium sensor proteins.

The encoded protein is strongly expressed in granule cells of the cerebellum where it associates with membranes in a calcium-dependent manner and modulates intracellular signaling pathways of the central nervous system by directly or indirectly regulating the activity of adenylyl cyclase. Alternatively spliced transcript variants have been observed, but

their full-length nature has not been determined. [provided by RefSeq, Jul 2008]



Product images:



Circular map for RC205337L2