

### **Product datasheet for RC205235L1**

#### https://www.origene.com techsupport@origene.com EU: info-de@origene.com CN: techsupport@origene.cn

**OriGene Technologies, Inc.** 9620 Medical Center Drive, Ste 200

Rockville, MD 20850, US Phone: +1-888-267-4436

## DCTN4 (NM\_016221) Human Tagged Lenti ORF Clone

**Product data:** 

**Product Type:** Expression Plasmids

**Product Name:** DCTN4 (NM\_016221) Human Tagged Lenti ORF Clone

Tag: Myc-DDK
Symbol: DCTN4

Synonyms: DYN4; P62

Mammalian Cell None

Selection:

Vector:pLenti-C-Myc-DDK (PS100064)E. coli Selection:Chloramphenicol (34 ug/mL)

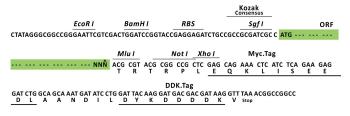
ORF Nucleotide The ORF insert of this clone is exactly the same as(RC205235).

Sequence:

**Restriction Sites:** Sgfl-Mlul

**Cloning Scheme:** 





<sup>\*</sup> The last codon before the Stop codon of the ORF.

**ACCN:** NM\_016221

ORF Size: 1380 bp





#### DCTN4 (NM\_016221) Human Tagged Lenti ORF Clone - RC205235L1

**OTI Disclaimer:** The molecular sequence of this clone aligns with the gene accession number as a point of

reference only. However, individual transcript sequences of the same gene can differ through naturally occurring variations (e.g. polymorphisms), each with its own valid existence. This clone is substantially in agreement with the reference, but a complete review of all prevailing

variants is recommended prior to use. More info

**OTI Annotation:** This clone was engineered to express the complete ORF with an expression tag. Expression

varies depending on the nature of the gene.

**Components:** The ORF clone is ion-exchange column purified and shipped in a 2D barcoded Matrix tube

containing 10ug of transfection-ready, dried plasmid DNA (reconstitute with 100 ul of water).

**Reconstitution Method:** 1. Centrifuge at 5,000xg for 5min.

2. Carefully open the tube and add 100ul of sterile water to dissolve the DNA.

3. Close the tube and incubate for 10 minutes at room temperature.

4. Briefly vortex the tube and then do a quick spin (less than 5000xg) to concentrate the liquid

at the bottom.

5. Store the suspended plasmid at -20°C. The DNA is stable for at least one year from date of

shipping when stored at -20°C.

**RefSeq:** <u>NM 016221.2</u>

 RefSeq Size:
 3937 bp

 RefSeq ORF:
 1383 bp

 Locus ID:
 51164

 UniProt ID:
 Q9UJW0

 Cytogenetics:
 5q33.1

**Protein Pathways:** Huntington's disease

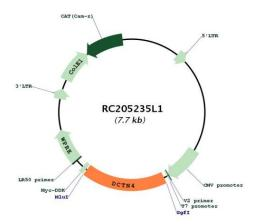
**MW:** 52.3 kDa

Gene Summary: Could have a dual role in dynein targeting and in ACTR1A/Arp1 subunit of dynactin pointed-

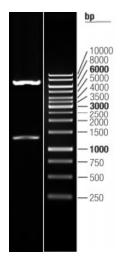
end capping. Could be involved in ACTR1A pointed-end binding and in additional roles in linking dynein and dynactin to the cortical cytoskeleton.[UniProtKB/Swiss-Prot Function]



# **Product images:**



Circular map for RC205235L1



Double digestion of RC205235L1 using Sgfl and Mlul