

Product datasheet for RC205188L2

9620 Medical Center Drive, Ste 200 Rockville, MD 20850, US Phone: +1-888-267-4436 https://www.origene.com techsupport@origene.com EU: info-de@origene.com CN: techsupport@origene.cn

OriGene Technologies, Inc.

PRMT8 (NM_019854) Human Tagged Lenti ORF Clone

Product data:

Product Type: Expression Plasmids

Product Name: PRMT8 (NM_019854) Human Tagged Lenti ORF Clone

Tag: mGFP Symbol: PRMT8

Synonyms: HRMT1L3; HRMT1L4

Mammalian Cell None

Selection:

Vector: pLenti-C-mGFP (PS100071)

E. coli Selection: Chloramphenicol (34 ug/mL)

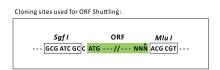
ORF Nucleotide

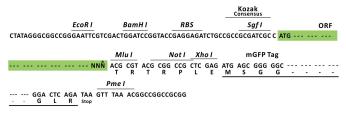
The ORF insert of this clone is exactly the same as(RC205188).

Sequence:

Restriction Sites: Sgfl-Mlul

Cloning Scheme:





^{*} The last codon before the Stop codon of the ORF.

ACCN: NM_019854

ORF Size: 1182 bp





PRMT8 (NM_019854) Human Tagged Lenti ORF Clone - RC205188L2

OTI Disclaimer: The molecular sequence of this clone aligns with the gene accession number as a point of

reference only. However, individual transcript sequences of the same gene can differ through naturally occurring variations (e.g. polymorphisms), each with its own valid existence. This clone is substantially in agreement with the reference, but a complete review of all prevailing

variants is recommended prior to use. More info

OTI Annotation: This clone was engineered to express the complete ORF with an expression tag. Expression

varies depending on the nature of the gene.

Components: The ORF clone is ion-exchange column purified and shipped in a 2D barcoded Matrix tube

containing 10ug of transfection-ready, dried plasmid DNA (reconstitute with 100 ul of water).

Reconstitution Method: 1. Centrifuge at 5,000xg for 5min.

2. Carefully open the tube and add 100ul of sterile water to dissolve the DNA.

3. Close the tube and incubate for 10 minutes at room temperature.

4. Briefly vortex the tube and then do a quick spin (less than 5000xg) to concentrate the liquid

at the bottom.

5. Store the suspended plasmid at -20°C. The DNA is stable for at least one year from date of

shipping when stored at -20°C.

RefSeq: <u>NM 019854.3</u>

 RefSeq Size:
 2417 bp

 RefSeq ORF:
 1185 bp

 Locus ID:
 56341

 UniProt ID:
 Q9NR22

Cytogenetics: 12p13.32

Protein Families: Druggable Genome

MW: 45.3 kDa

Gene Summary: Arginine methylation is a widespread posttranslational modification mediated by arginine

methyltransferases, such as PRMT8. Arginine methylation is involved in a number of cellular

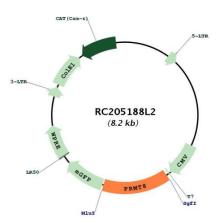
processes, including DNA repair, RNA transcription, signal transduction, protein

compartmentalization, and possibly protein translation (Lee et al., 2005 [PubMed 16051612]).

[supplied by OMIM, Mar 2008]



Product images:



Circular map for RC205188L2