

Product datasheet for RC205097L1

OriGene Technologies, Inc.

9620 Medical Center Drive, Ste 200 Rockville, MD 20850, US Phone: +1-888-267-4436 https://www.origene.com techsupport@origene.com EU: info-de@origene.com CN: techsupport@origene.cn

Thymosin beta 10 (TMSB10) (NM_021103) Human Tagged Lenti ORF Clone

Product data:

Product Type: Expression Plasmids

Product Name: Thymosin beta 10 (TMSB10) (NM_021103) Human Tagged Lenti ORF Clone

Tag: Myc-DDK

Symbol: Thymosin beta 10

Synonyms: MIG12; TB10

Mammalian Cell None

Selection:

Vector:pLenti-C-Myc-DDK (PS100064)E. coli Selection:Chloramphenicol (34 ug/mL)

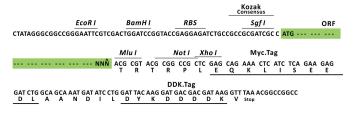
ORF Nucleotide The ORF insert of this clone is exactly the same as(RC205097).

Sequence:

Restriction Sites: Sgfl-Mlul

Cloning Scheme:





^{*} The last codon before the Stop codon of the ORF.

ACCN: NM_021103

ORF Size: 132 bp





Thymosin beta 10 (TMSB10) (NM_021103) Human Tagged Lenti ORF Clone - RC205097L1

OTI Disclaimer: The molecular sequence of this clone aligns with the gene accession number as a point of

reference only. However, individual transcript sequences of the same gene can differ through naturally occurring variations (e.g. polymorphisms), each with its own valid existence. This clone is substantially in agreement with the reference, but a complete review of all prevailing

variants is recommended prior to use. More info

OTI Annotation: This clone was engineered to express the complete ORF with an expression tag. Expression

varies depending on the nature of the gene.

Components: The ORF clone is ion-exchange column purified and shipped in a 2D barcoded Matrix tube

containing 10ug of transfection-ready, dried plasmid DNA (reconstitute with 100 ul of water).

Reconstitution Method: 1. Centrifuge at 5,000xg for 5min.

2. Carefully open the tube and add 100ul of sterile water to dissolve the DNA.

3. Close the tube and incubate for 10 minutes at room temperature.

4. Briefly vortex the tube and then do a quick spin (less than 5000xg) to concentrate the liquid

at the bottom.

5. Store the suspended plasmid at -20°C. The DNA is stable for at least one year from date of

shipping when stored at -20°C.

RefSeq: <u>NM 021103.3</u>

 RefSeq Size:
 482 bp

 RefSeq ORF:
 135 bp

 Locus ID:
 9168

 UniProt ID:
 P63313

 Cytogenetics:
 2p11.2

MW: 5 kDa

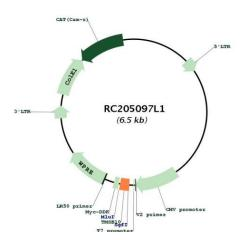
Gene Summary: Plays an important role in the organization of the cytoskeleton. Binds to and sequesters actin

monomers (G actin) and therefore inhibits actin polymerization (By similarity).

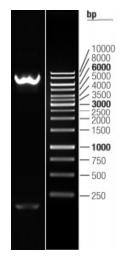
[UniProtKB/Swiss-Prot Function]



Product images:



Circular map for RC205097L1



Double digestion of RC205097L1 using Sgfl and Mlul $\,$