

# Product datasheet for RC204133L4

### 9620 Medical Center Drive, Ste 200 Rockville, MD 20850, US Phone: +1-888-267-4436 https://www.origene.com techsupport@origene.com EU: info-de@origene.com CN: techsupport@origene.cn

OriGene Technologies, Inc.

## STK38 (NM\_007271) Human Tagged Lenti ORF Clone

## **Product data:**

**Product Type:** Expression Plasmids

**Product Name:** STK38 (NM\_007271) Human Tagged Lenti ORF Clone

Tag: mGFP Symbol: STK38

Synonyms: NDR; NDR1

Mammalian Cell Puromycin

Selection:

**Vector:** pLenti-C-mGFP-P2A-Puro (PS100093)


E. coli Selection: Chloramphenicol (34 ug/mL)

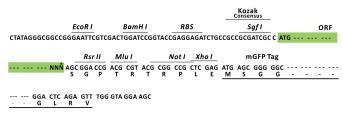
ORF Nucleotide The ORF insert of this clone is exactly the same as(RC204133).

Sequence:

Sgfl-RsrII

Restriction Sites: Cloning Scheme:





<sup>\*</sup> The last codon before the Stop codon of the ORF

**ACCN:** NM\_007271

ORF Size: 1395 bp



#### STK38 (NM\_007271) Human Tagged Lenti ORF Clone - RC204133L4

**OTI Disclaimer:** The molecular sequence of this clone aligns with the gene accession number as a point of

reference only. However, individual transcript sequences of the same gene can differ through naturally occurring variations (e.g. polymorphisms), each with its own valid existence. This clone is substantially in agreement with the reference, but a complete review of all prevailing

variants is recommended prior to use. More info

**OTI Annotation:** This clone was engineered to express the complete ORF with an expression tag. Expression

varies depending on the nature of the gene.

**Components:** The ORF clone is ion-exchange column purified and shipped in a 2D barcoded Matrix tube

containing 10ug of transfection-ready, dried plasmid DNA (reconstitute with 100 ul of water).

**Reconstitution Method:** 1. Centrifuge at 5,000xg for 5min.

2. Carefully open the tube and add 100ul of sterile water to dissolve the DNA.

3. Close the tube and incubate for 10 minutes at room temperature.

4. Briefly vortex the tube and then do a quick spin (less than 5000xg) to concentrate the liquid

at the bottom.

5. Store the suspended plasmid at -20°C. The DNA is stable for at least one year from date of

shipping when stored at -20°C.

**RefSeq:** <u>NM 007271.2</u>

 RefSeq Size:
 3593 bp

 RefSeq ORF:
 1398 bp

 Locus ID:
 11329

 UniProt ID:
 Q15208

**Domains:** pkinase, TyrKc, S TKc

**Protein Families:** Druggable Genome, Protein Kinase

6p21.31

**MW:** 54.2 kDa

Cytogenetics:

**Gene Summary:** This gene encodes a member of the AGC serine/threonine kinase family of proteins. The

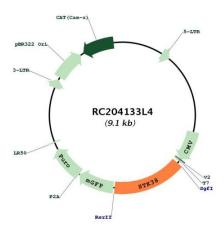
kinase activity of this protein is regulated by autophosphorylation and phosphorylation by other upstream kinases. This protein has been shown to function in the cell cycle and apoptosis. This protein has also been found to regulate the protein stability and

transcriptional activity of the MYC oncogene. Alternative splicing results in multiple transcript

variants. [provided by RefSeg, Feb 2015]



# **Product images:**



Circular map for RC204133L4