

Product datasheet for RC204073L2

OriGene Technologies, Inc.

9620 Medical Center Drive, Ste 200 Rockville, MD 20850, US Phone: +1-888-267-4436 https://www.origene.com techsupport@origene.com EU: info-de@origene.com CN: techsupport@origene.cn

Nogo Receptor (RTN4R) (NM_023004) Human Tagged Lenti ORF Clone

Product data:

Product Type: Expression Plasmids

Product Name: Nogo Receptor (RTN4R) (NM_023004) Human Tagged Lenti ORF Clone

Tag: mGFP

Symbol: Nogo Receptor

Synonyms: NGR; NOGOR

Mammalian Cell

Selection:

Vector: pLenti-C-mGFP (PS100071)

E. coli Selection: Chloramphenicol (34 ug/mL)


None


ORF Nucleotide The ORF insert of this clone is exactly the same as(RC204073).

Sequence:

Restriction Sites: Sgfl-Rsrll

Cloning Scheme:





^{*} The last codon before the Stop codon of the ORF.

ACCN: NM_023004

ORF Size: 1419 bp



Nogo Receptor (RTN4R) (NM_023004) Human Tagged Lenti ORF Clone - RC204073L2

OTI Disclaimer: The molecular sequence of this clone aligns with the gene accession number as a point of

reference only. However, individual transcript sequences of the same gene can differ through naturally occurring variations (e.g. polymorphisms), each with its own valid existence. This clone is substantially in agreement with the reference, but a complete review of all prevailing

variants is recommended prior to use. More info

OTI Annotation: This clone was engineered to express the complete ORF with an expression tag. Expression

varies depending on the nature of the gene.

Components: The ORF clone is ion-exchange column purified and shipped in a 2D barcoded Matrix tube

containing 10ug of transfection-ready, dried plasmid DNA (reconstitute with 100 ul of water).

Reconstitution Method: 1. Centrifuge at 5,000xg for 5min.

2. Carefully open the tube and add 100ul of sterile water to dissolve the DNA.

3. Close the tube and incubate for 10 minutes at room temperature.

4. Briefly vortex the tube and then do a quick spin (less than 5000xg) to concentrate the liquid

at the bottom.

LRRCT, LRR, LRR TYP

5. Store the suspended plasmid at -20°C. The DNA is stable for at least one year from date of

shipping when stored at -20°C.

RefSeq: <u>NM 023004.5</u>

 RefSeq Size:
 1924 bp

 RefSeq ORF:
 1422 bp

 Locus ID:
 65078

 UniProt ID:
 Q9BZR6

Cytogenetics: 22q11.21

Protein Families: Druggable Genome

MW: 50.7 kDa

Domains:

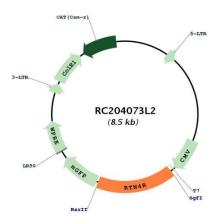
Gene Summary: This gene encodes the receptor for reticulon 4, oligodendrocyte myelin glycoprotein and

myelin-associated glycoprotein. This receptor mediates axonal growth inhibition and may play a role in regulating axonal regeneration and plasticity in the adult central nervous

system. [provided by RefSeq, Jul 2008]



Product images:



Circular map for RC204073L2