

Product datasheet for RC203843L4

OriGene Technologies, Inc.

9620 Medical Center Drive, Ste 200 Rockville, MD 20850, US Phone: +1-888-267-4436 https://www.origene.com techsupport@origene.com EU: info-de@origene.com CN: techsupport@origene.cn

CALCOCO2 (NM_005831) Human Tagged Lenti ORF Clone

Product data:

Product Type: Expression Plasmids

Product Name: CALCOCO2 (NM_005831) Human Tagged Lenti ORF Clone

Tag: mGFP

Symbol: CALCOCO2

Synonyms: NDP52

Mammalian Cell Puromycin

Selection:

Vector: pLenti-C-mGFP-P2A-Puro (PS100093)

Sgfl-Mlul

E. coli Selection: Chloramphenicol (34 ug/mL)

ORF Nucleotide The ORF insert of this clone is exactly the same as(RC203843).

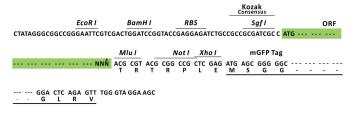
Sequence:

Restriction Sites: Cloning Scheme:

Cloning sites used for ORF Shuttling:

Saf I ORF MI

Sgf I ORF Mlu I
--- GCG ATC GC C ATG --- // --- NNN ACG CGT ---



^{*} The last codon before the Stop codon of the ORF

ACCN: NM_005831

ORF Size: 1338 bp





CALCOCO2 (NM_005831) Human Tagged Lenti ORF Clone - RC203843L4

OTI Disclaimer: The molecular sequence of this clone aligns with the gene accession number as a point of

reference only. However, individual transcript sequences of the same gene can differ through naturally occurring variations (e.g. polymorphisms), each with its own valid existence. This clone is substantially in agreement with the reference, but a complete review of all prevailing

variants is recommended prior to use. More info

OTI Annotation: This clone was engineered to express the complete ORF with an expression tag. Expression

varies depending on the nature of the gene.

Components: The ORF clone is ion-exchange column purified and shipped in a 2D barcoded Matrix tube

containing 10ug of transfection-ready, dried plasmid DNA (reconstitute with 100 ul of water).

Reconstitution Method: 1. Centrifuge at 5,000xg for 5min.

2. Carefully open the tube and add 100ul of sterile water to dissolve the DNA.

3. Close the tube and incubate for 10 minutes at room temperature.

4. Briefly vortex the tube and then do a quick spin (less than 5000xg) to concentrate the liquid

at the bottom.

52.3 kDa

5. Store the suspended plasmid at -20°C. The DNA is stable for at least one year from date of

shipping when stored at -20°C.

RefSeq: <u>NM 005831.3</u>

 RefSeq Size:
 3682 bp

 RefSeq ORF:
 1341 bp

 Locus ID:
 10241

 UniProt ID:
 Q13137

Cytogenetics: 17q21.32

MW:

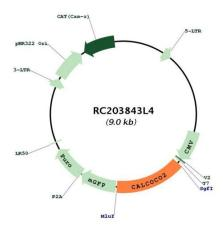
Gene Summary: This gene encodes a coiled-coil domain-containing protein. The encoded protein functions as

a receptor for ubiquitin-coated bacteria and plays an important role in innate immunity by mediating macroautophagy. Alternatively spliced transcript variants encoding multiple

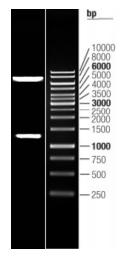
isoforms have been observed for this gene. [provided by RefSeq, May 2012]



Product images:



Circular map for RC203843L4



Double digestion of RC203843L4 using Sgfl and Mlul