

Product datasheet for RC203784L1

OriGene Technologies, Inc.

9620 Medical Center Drive, Ste 200 Rockville, MD 20850, US Phone: +1-888-267-4436 https://www.origene.com techsupport@origene.com EU: info-de@origene.com CN: techsupport@origene.cn

C5R1 (C5AR1) (NM_001736) Human Tagged Lenti ORF Clone

Product data:

Product Type: Expression Plasmids

Product Name: C5R1 (C5AR1) (NM_001736) Human Tagged Lenti ORF Clone

Tag: Myc-DDK

Symbol: C5R1

Synonyms: C5A; C5AR; C5R1; CD88

Mammalian Cell None

Selection:

Vector:pLenti-C-Myc-DDK (PS100064)E. coli Selection:Chloramphenicol (34 ug/mL)

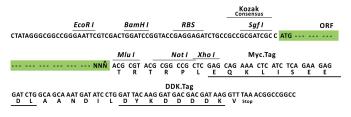
ORF Nucleotide The ORF insert of this clone is exactly the same as(RC203784).

Sequence:

Restriction Sites: Sgfl-Mlul

Cloning Scheme:





^{*} The last codon before the Stop codon of the ORF.

ACCN: NM_001736

ORF Size: 1050 bp





C5R1 (C5AR1) (NM_001736) Human Tagged Lenti ORF Clone - RC203784L1

OTI Disclaimer: The molecular sequence of this clone aligns with the gene accession number as a point of

reference only. However, individual transcript sequences of the same gene can differ through naturally occurring variations (e.g. polymorphisms), each with its own valid existence. This clone is substantially in agreement with the reference, but a complete review of all prevailing

variants is recommended prior to use. More info

OTI Annotation: This clone was engineered to express the complete ORF with an expression tag. Expression

varies depending on the nature of the gene.

Components: The ORF clone is ion-exchange column purified and shipped in a 2D barcoded Matrix tube

containing 10ug of transfection-ready, dried plasmid DNA (reconstitute with 100 ul of water).

Reconstitution Method: 1. Centrifuge at 5,000xg for 5min.

2. Carefully open the tube and add 100ul of sterile water to dissolve the DNA.

3. Close the tube and incubate for 10 minutes at room temperature.

4. Briefly vortex the tube and then do a quick spin (less than 5000xg) to concentrate the liquid

at the bottom.

5. Store the suspended plasmid at -20°C. The DNA is stable for at least one year from date of

shipping when stored at -20°C.

RefSeq: <u>NM 001736.3</u>, <u>NP 001727.1</u>

RefSeq Size: 2342 bp RefSeq ORF: 1053 bp

Locus ID: 728

 UniProt ID:
 P21730

 Cytogenetics:
 19q13.32

Domains: 7tm 1

Protein Families: Druggable Genome, GPCR, Transmembrane

Protein Pathways: Complement and coagulation cascades, Neuroactive ligand-receptor interaction

MW: 39.3 kDa

Gene Summary: Receptor for the chemotactic and inflammatory peptide anaphylatoxin C5a

(PubMed:1847994, PubMed:8182049, PubMed:7622471, PubMed:9553099,

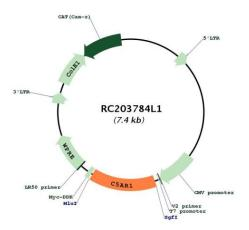
PubMed:10636859, PubMed:15153520, PubMed:29300009). The ligand interacts with at least two sites on the receptor: a high-affinity site on the extracellular N-terminus, and a second

site in the transmembrane region which activates downstream signaling events

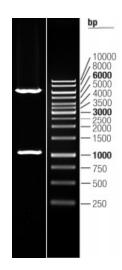
(PubMed:8182049, PubMed:7622471, PubMed:9553099). Receptor activation stimulates chemotaxis, granule enzyme release, intracellular calcium release and superoxide anion production (PubMed:10636859, PubMed:15153520).[UniProtKB/Swiss-Prot Function]



Product images:



Circular map for RC203784L1



Double digestion of RC203784L1 using Sgfl and Mlul