

### **Product datasheet for RC203706L1**

# GBA2 (NM\_020944) Human Tagged Lenti ORF Clone

#### **Product data:**

**Product Type:** Expression Plasmids

**Product Name:** GBA2 (NM\_020944) Human Tagged Lenti ORF Clone

Tag: Myc-DDK

Symbol: GBA2

Synonyms: AD035; NLGase; SPG46

Mammalian Cell None

Selection:

Vector:pLenti-C-Myc-DDK (PS100064)E. coli Selection:Chloramphenicol (34 ug/mL)

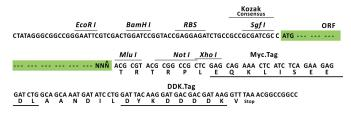
ORF Nucleotide The ORF insert of this clone is exactly the same as(RC203706).

Sequence:

**Restriction Sites:** Sgfl-Mlul

**Cloning Scheme:** 





st The last codon before the Stop codon of the ORF.

**ACCN:** NM\_020944

ORF Size: 2781 bp



**OriGene Technologies, Inc.** 9620 Medical Center Drive, Ste 200

CN: techsupport@origene.cn

Rockville, MD 20850, US Phone: +1-888-267-4436 https://www.origene.com techsupport@origene.com EU: info-de@origene.com



#### GBA2 (NM\_020944) Human Tagged Lenti ORF Clone - RC203706L1

**OTI Disclaimer:** The molecular sequence of this clone aligns with the gene accession number as a point of

reference only. However, individual transcript sequences of the same gene can differ through naturally occurring variations (e.g. polymorphisms), each with its own valid existence. This clone is substantially in agreement with the reference, but a complete review of all prevailing

variants is recommended prior to use. More info

**OTI Annotation:** This clone was engineered to express the complete ORF with an expression tag. Expression

varies depending on the nature of the gene.

**Components:** The ORF clone is ion-exchange column purified and shipped in a 2D barcoded Matrix tube

containing 10ug of transfection-ready, dried plasmid DNA (reconstitute with 100 ul of water).

**Reconstitution Method:** 1. Centrifuge at 5,000xg for 5min.

2. Carefully open the tube and add 100ul of sterile water to dissolve the DNA.

3. Close the tube and incubate for 10 minutes at room temperature.

4. Briefly vortex the tube and then do a quick spin (less than 5000xg) to concentrate the liquid

at the bottom.

5. Store the suspended plasmid at -20°C. The DNA is stable for at least one year from date of

shipping when stored at -20°C.

**RefSeq:** <u>NM 020944.2</u>

RefSeq Size: 3639 bp
RefSeq ORF: 2784 bp
Locus ID: 57704
UniProt ID: Q9HCG7
Cytogenetics: 9p13.3

**Protein Families:** Druggable Genome

**DUF608** 

**MW:** 104.6 kDa

Domains:

**Gene Summary:** This gene encodes a microsomal beta-glucosidase that catalyzes the hydrolysis of bile acid 3-

O-glucosides as endogenous compounds. Studies to determine subcellular localization of this protein in the liver indicated that the enzyme was mainly enriched in the microsomal fraction

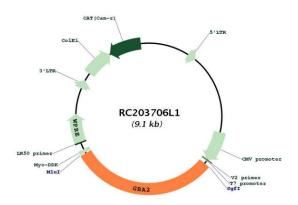
where it appeared to be confined to the endoplasmic reticulum. This putative

transmembrane protein is thought to play a role in carbohydrate transport and metabolism.

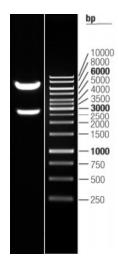
[provided by RefSeg, Jul 2008]



## **Product images:**



Circular map for RC203706L1



Double digestion of RC203706L1 using Sgfl and Mlul  $\,$