

Product datasheet for RC203705L4

OriGene Technologies, Inc.

9620 Medical Center Drive, Ste 200 Rockville, MD 20850, US Phone: +1-888-267-4436 https://www.origene.com techsupport@origene.com EU: info-de@origene.com CN: techsupport@origene.cn

CYPIVF11 (CYP4F11) (NM_021187) Human Tagged Lenti ORF Clone

Product data:

Product Type: Expression Plasmids

Product Name: CYPIVF11 (CYP4F11) (NM_021187) Human Tagged Lenti ORF Clone

Tag: mGFP

Symbol: CYPIVF11

Synonyms: CYPIVF11

Mammalian Cell Puromycin

Selection:

Vector: pLenti-C-mGFP-P2A-Puro (PS100093)

E. coli Selection: Chloramphenicol (34 ug/mL)

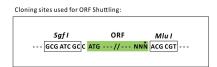
ORF Nucleotide The ORF insert of this clone is exactly the same as(RC203705).

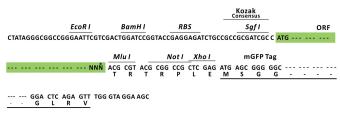
Sequence:

Restriction Sites:

Sgfl-Mlul

Cloning Scheme:





^{*} The last codon before the Stop codon of the ORF

ACCN: NM_021187

ORF Size: 1572 bp





CYPIVF11 (CYP4F11) (NM_021187) Human Tagged Lenti ORF Clone - RC203705L4

OTI Disclaimer: The molecular sequence of this clone aligns with the gene accession number as a point of

reference only. However, individual transcript sequences of the same gene can differ through naturally occurring variations (e.g. polymorphisms), each with its own valid existence. This clone is substantially in agreement with the reference, but a complete review of all prevailing

variants is recommended prior to use. More info

OTI Annotation: This clone was engineered to express the complete ORF with an expression tag. Expression

varies depending on the nature of the gene.

Components: The ORF clone is ion-exchange column purified and shipped in a 2D barcoded Matrix tube

containing 10ug of transfection-ready, dried plasmid DNA (reconstitute with 100 ul of water).

Reconstitution Method: 1. Centrifuge at 5,000xg for 5min.

2. Carefully open the tube and add 100ul of sterile water to dissolve the DNA.

3. Close the tube and incubate for 10 minutes at room temperature.

4. Briefly vortex the tube and then do a quick spin (less than 5000xg) to concentrate the liquid

at the bottom.

5. Store the suspended plasmid at -20°C. The DNA is stable for at least one year from date of

shipping when stored at -20°C.

RefSeq: <u>NM 021187.2</u>

 RefSeq Size:
 3395 bp

 RefSeq ORF:
 1575 bp

 Locus ID:
 57834

 UniProt ID:
 Q9HBI6

 Cytogenetics:
 19p13.12

Protein Families: Druggable Genome, P450, Transmembrane

MW: 60.2 kDa

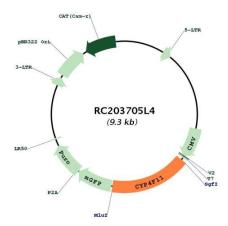
Gene Summary: This gene, CYP4F11, encodes a member of the cytochrome P450 superfamily of enzymes. The

cytochrome P450 proteins are monooxygenases which catalyze many reactions involved in drug metabolism and synthesis of cholesterol, steroids and other lipids. This gene is part of a cluster of cytochrome P450 genes on chromosome 19. Another member of this family, CYP4F2, is approximately 16 kb away. Alternatively spliced transcript variants encoding the

same protein have been found for this gene. [provided by RefSeq, Jul 2008]



Product images:



Circular map for RC203705L4