

Product datasheet for RC203328L2

OriGene Technologies, Inc.

9620 Medical Center Drive, Ste 200 Rockville, MD 20850, US Phone: +1-888-267-4436 https://www.origene.com techsupport@origene.com EU: info-de@origene.com CN: techsupport@origene.cn

EIF3S4 (EIF3G) (NM_003755) Human Tagged Lenti ORF Clone

Product data:

Product Type: Expression Plasmids

Product Name: EIF3S4 (EIF3G) (NM_003755) Human Tagged Lenti ORF Clone

Tag: mGFP Symbol: EIF3S4

Synonyms: eIF3-delta; EIF3-P42; eIF3-p44; EIF3S4

Mammalian Cell None

Selection:


Vector:pLenti-C-mGFP (PS100071)E. coli Selection:Chloramphenicol (34 ug/mL)


ORF Nucleotide The ORF insert of this clone is exactly the same as(RC203328).

Sequence:

Restriction Sites: Sgfl-Rsrll

Cloning Scheme:





st The last codon before the Stop codon of the ORF.

ACCN: NM_003755

ORF Size: 960 bp



EIF3S4 (EIF3G) (NM_003755) Human Tagged Lenti ORF Clone - RC203328L2

OTI Disclaimer: The molecular sequence of this clone aligns with the gene accession number as a point of

reference only. However, individual transcript sequences of the same gene can differ through naturally occurring variations (e.g. polymorphisms), each with its own valid existence. This clone is substantially in agreement with the reference, but a complete review of all prevailing

variants is recommended prior to use. More info

OTI Annotation: This clone was engineered to express the complete ORF with an expression tag. Expression

varies depending on the nature of the gene.

Components: The ORF clone is ion-exchange column purified and shipped in a 2D barcoded Matrix tube

containing 10ug of transfection-ready, dried plasmid DNA (reconstitute with 100 ul of water).

Reconstitution Method: 1. Centrifuge at 5,000xg for 5min.

2. Carefully open the tube and add 100ul of sterile water to dissolve the DNA.

3. Close the tube and incubate for 10 minutes at room temperature.

4. Briefly vortex the tube and then do a quick spin (less than 5000xg) to concentrate the liquid

at the bottom.

5. Store the suspended plasmid at -20°C. The DNA is stable for at least one year from date of

shipping when stored at -20°C.

RefSeq: <u>NM 003755.3</u>

RefSeq Size: 1127 bp

RefSeq ORF: 963 bp

Locus ID: 8666

UniProt ID: <u>075821</u>

Cytogenetics: 19p13.2

Domains: RRM

MW: 35.6 kDa

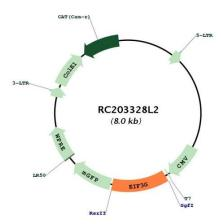
Gene Summary: This gene encodes a core subunit of the eukaryotic translation initiation factor 3 (eIF3)

complex, which is required for initiation of protein translation. An N-terminal caspase cleavage product of the encoded protein may stimulate degradation of DNA. A mutation in

this gene is associated with narcolepsy. [provided by RefSeq, Jul 2016]



Product images:



Circular map for RC203328L2