

Product datasheet for RC203308L3

9620 Medical Center Drive, Ste 200 Rockville, MD 20850, US Phone: +1-888-267-4436 https://www.origene.com techsupport@origene.com EU: info-de@origene.com CN: techsupport@origene.cn

OriGene Technologies, Inc.

CISD1 (NM_018464) Human Tagged Lenti ORF Clone

Product data:

Product Type: Expression Plasmids

Product Name: CISD1 (NM_018464) Human Tagged Lenti ORF Clone

Tag: Myc-DDK

Symbol: CISD1

Synonyms: C10orf70; MDS029; mitoNEET; ZCD1

Mammalian Cell Puromycin

Selection:

Vector: pLenti-C-Myc-DDK-P2A-Puro (PS100092)

E. coli Selection: Chloramphenicol (34 ug/mL)

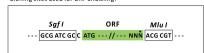
ORF Nucleotide The ORF insert of this clone is exactly the same as(RC203308).

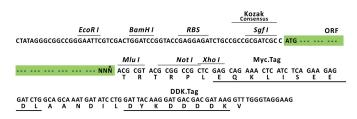
Sgfl-Mlul

Sequence:

Restriction Sites: Cloning Scheme:

Cloning sites used for ORF Shuttling:





^{*} The last codon before the Stop codon of the ORF.

ACCN: NM_018464

ORF Size: 324 bp





CISD1 (NM_018464) Human Tagged Lenti ORF Clone - RC203308L3

OTI Disclaimer: The molecular sequence of this clone aligns with the gene accession number as a point of

reference only. However, individual transcript sequences of the same gene can differ through naturally occurring variations (e.g. polymorphisms), each with its own valid existence. This clone is substantially in agreement with the reference, but a complete review of all prevailing

variants is recommended prior to use. More info

OTI Annotation: This clone was engineered to express the complete ORF with an expression tag. Expression

varies depending on the nature of the gene.

Components: The ORF clone is ion-exchange column purified and shipped in a 2D barcoded Matrix tube

containing 10ug of transfection-ready, dried plasmid DNA (reconstitute with 100 ul of water).

Reconstitution Method: 1. Centrifuge at 5,000xg for 5min.

2. Carefully open the tube and add 100ul of sterile water to dissolve the DNA.

3. Close the tube and incubate for 10 minutes at room temperature.

4. Briefly vortex the tube and then do a quick spin (less than 5000xg) to concentrate the liquid

at the bottom.

5. Store the suspended plasmid at -20°C. The DNA is stable for at least one year from date of

shipping when stored at -20°C.

RefSeq: <u>NM 018464.2</u>

 RefSeq Size:
 2115 bp

 RefSeq ORF:
 327 bp

 Locus ID:
 55847

 UniProt ID:
 09NZ45

Cytogenetics: 10q21.1

Domains: ZnF_CDGSH

Protein Families: Transmembrane

MW: 12.2 kDa

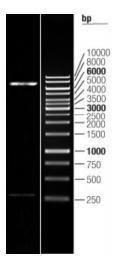
Gene Summary: This gene encodes a protein with a CDGSH iron-sulfur domain and has been shown to bind a

redox-active [2Fe-2S] cluster. The encoded protein has been localized to the outer membrane of mitochondria and is thought to play a role in regulation of oxidation. Genes encoding similar proteins are located on chromosomes 4 and 17, and a pseudogene of this gene is

located on chromosome 2. [provided by RefSeq, Feb 2012]



Product images:



Double digestion of RC203308L3 using Sgfl and Mlul $\,$