

### Product datasheet for RC203308L1

# **OriGene Technologies, Inc.** 9620 Medical Center Drive, Ste 200

Rockville, MD 20850, US
Phone: +1-888-267-4436
https://www.origene.com
techsupport@origene.com
EU: info-de@origene.com
CN: techsupport@origene.cn

# CISD1 (NM\_018464) Human Tagged Lenti ORF Clone

#### **Product data:**

**Product Type:** Expression Plasmids

Product Name: CISD1 (NM\_018464) Human Tagged Lenti ORF Clone

Tag: Myc-DDK

Symbol: CISD1

Synonyms: C10orf70; MDS029; mitoNEET; ZCD1

Mammalian Cell None

Selection:

Vector:pLenti-C-Myc-DDK (PS100064)E. coli Selection:Chloramphenicol (34 ug/mL)

ORF Nucleotide

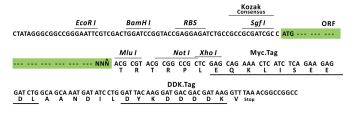
The ORF insert of this clone is exactly the same as(RC203308).

Sequence:

**Restriction Sites:** Sgfl-Mlul

**Cloning Scheme:** 





<sup>\*</sup> The last codon before the Stop codon of the ORF.

**ACCN:** NM\_018464

ORF Size: 324 bp





#### CISD1 (NM\_018464) Human Tagged Lenti ORF Clone - RC203308L1

**OTI Disclaimer:** The molecular sequence of this clone aligns with the gene accession number as a point of

reference only. However, individual transcript sequences of the same gene can differ through naturally occurring variations (e.g. polymorphisms), each with its own valid existence. This clone is substantially in agreement with the reference, but a complete review of all prevailing

variants is recommended prior to use. More info

**OTI Annotation:** This clone was engineered to express the complete ORF with an expression tag. Expression

varies depending on the nature of the gene.

**Components:** The ORF clone is ion-exchange column purified and shipped in a 2D barcoded Matrix tube

containing 10ug of transfection-ready, dried plasmid DNA (reconstitute with 100 ul of water).

**Reconstitution Method:** 1. Centrifuge at 5,000xg for 5min.

2. Carefully open the tube and add 100ul of sterile water to dissolve the DNA.

3. Close the tube and incubate for 10 minutes at room temperature.

4. Briefly vortex the tube and then do a quick spin (less than 5000xg) to concentrate the liquid

at the bottom.

5. Store the suspended plasmid at -20°C. The DNA is stable for at least one year from date of

shipping when stored at -20°C.

**RefSeq:** <u>NM 018464.2</u>

RefSeq Size: 2115 bp RefSeq ORF: 327 bp

**Locus ID:** 55847

UniProt ID: Q9NZ45

Cytogenetics: 10q21.1

Domains: ZnF CDGSH

**Protein Families:** Transmembrane

**MW:** 12.2 kDa

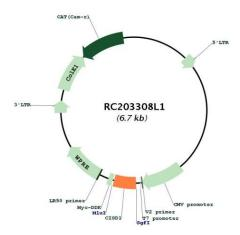
**Gene Summary:** This gene encodes a protein with a CDGSH iron-sulfur domain and has been shown to bind a

redox-active [2Fe-2S] cluster. The encoded protein has been localized to the outer membrane of mitochondria and is thought to play a role in regulation of oxidation. Genes encoding similar proteins are located on chromosomes 4 and 17, and a pseudogene of this gene is

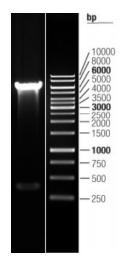
located on chromosome 2. [provided by RefSeq, Feb 2012]



# **Product images:**



Circular map for RC203308L1



Double digestion of RC203308L1 using Sgfl and Mlul  $\,$