

Product datasheet for RC203235L1

9620 Medical Center Drive, Ste 200 Rockville, MD 20850, US Phone: +1-888-267-4436 https://www.origene.com techsupport@origene.com EU: info-de@origene.com

CN: techsupport@origene.cn

OriGene Technologies, Inc.

ACAD9 (NM_014049) Human Tagged Lenti ORF Clone

Product data:

Product Type: Expression Plasmids

Product Name: ACAD9 (NM_014049) Human Tagged Lenti ORF Clone

Tag: Myc-DDK
Symbol: ACAD9

Synonyms: MC1DN20; NPD002

Mammalian Cell None

Selection:


Vector:pLenti-C-Myc-DDK (PS100064)E. coli Selection:Chloramphenicol (34 ug/mL)

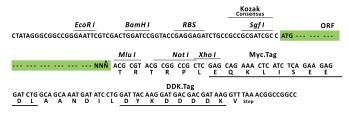
ORF Nucleotide The ORF insert of this clone is exactly the same as(RC203235).

Sequence:

Restriction Sites: Sgfl-Mlul

Cloning Scheme:





 $[\]ensuremath{^*}$ The last codon before the Stop codon of the ORF.

ACCN: NM_014049

ORF Size: 1863 bp





ACAD9 (NM_014049) Human Tagged Lenti ORF Clone - RC203235L1

OTI Disclaimer: The molecular sequence of this clone aligns with the gene accession number as a point of

reference only. However, individual transcript sequences of the same gene can differ through naturally occurring variations (e.g. polymorphisms), each with its own valid existence. This clone is substantially in agreement with the reference, but a complete review of all prevailing

variants is recommended prior to use. More info

OTI Annotation: This clone was engineered to express the complete ORF with an expression tag. Expression

varies depending on the nature of the gene.

Components: The ORF clone is ion-exchange column purified and shipped in a 2D barcoded Matrix tube

containing 10ug of transfection-ready, dried plasmid DNA (reconstitute with 100 ul of water).

Reconstitution Method: 1. Centrifuge at 5,000xg for 5min.

2. Carefully open the tube and add 100ul of sterile water to dissolve the DNA.

3. Close the tube and incubate for 10 minutes at room temperature.

4. Briefly vortex the tube and then do a quick spin (less than 5000xg) to concentrate the liquid

at the bottom.

5. Store the suspended plasmid at -20°C. The DNA is stable for at least one year from date of

shipping when stored at -20°C.

RefSeq: <u>NM 014049.3</u>, <u>NP 054768.2</u>

 RefSeq Size:
 2608 bp

 RefSeq ORF:
 1866 bp

 Locus ID:
 28976

 UniProt ID:
 Q9H845

 Cytogenetics:
 3q21.3

Domains: Acyl-CoA_dh, Acyl-CoA_dh_M, Acyl-CoA_dh_N

MW: 68.8 kDa

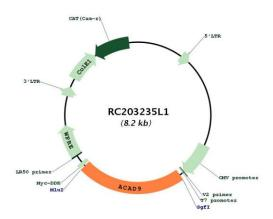
Gene Summary: This gene encodes a member of the acyl-CoA dehydrogenase family. Members of this family

of proteins localize to the mitochondria and catalyze the rate-limiting step in the betaoxidation of fatty acyl-CoA. The encoded protein is specifically active toward palmitoyl-CoA and long-chain unsaturated substrates. Mutations in this gene cause acyl-CoA dehydrogenase family member type 9 deficiency. Alternate splicing results in multiple transcript variants.

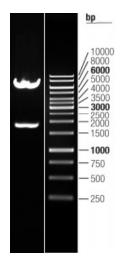
[provided by RefSeq, Mar 2010]



Product images:



Circular map for RC203235L1



Double digestion of RC203235L1 using Sgfl and Mul