

Product datasheet for RC203160L1

Rockville, MD 20850, US Phone: +1-888-267-4436 https://www.origene.com techsupport@origene.com EU: info-de@origene.com CN: techsupport@origene.cn

OriGene Technologies, Inc. 9620 Medical Center Drive, Ste 200

SAP30 (NM_003864) Human Tagged Lenti ORF Clone

Product data:

Product Type: Expression Plasmids

Product Name: SAP30 (NM 003864) Human Tagged Lenti ORF Clone

Tag: Myc-DDK Symbol: SAP30

Mammalian Cell None

Selection:

Vector: pLenti-C-Myc-DDK (PS100064)

E. coli Selection: Chloramphenicol (34 ug/mL)

ORF Nucleotide

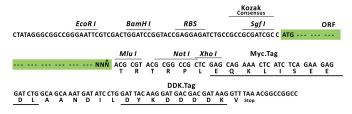
The ORF insert of this clone is exactly the same as(RC203160).

Sequence:

Restriction Sites: Sgfl-Mlul

Cloning Scheme:





^{*} The last codon before the Stop codon of the ORF.

ACCN: NM_003864

ORF Size: 660 bp



SAP30 (NM_003864) Human Tagged Lenti ORF Clone - RC203160L1

OTI Disclaimer: The molecular sequence of this clone aligns with the gene accession number as a point of

reference only. However, individual transcript sequences of the same gene can differ through naturally occurring variations (e.g. polymorphisms), each with its own valid existence. This clone is substantially in agreement with the reference, but a complete review of all prevailing

variants is recommended prior to use. More info

OTI Annotation: This clone was engineered to express the complete ORF with an expression tag. Expression

varies depending on the nature of the gene.

Components: The ORF clone is ion-exchange column purified and shipped in a 2D barcoded Matrix tube

containing 10ug of transfection-ready, dried plasmid DNA (reconstitute with 100 ul of water).

Reconstitution Method: 1. Centrifuge at 5,000xg for 5min.

2. Carefully open the tube and add 100ul of sterile water to dissolve the DNA.

3. Close the tube and incubate for 10 minutes at room temperature.

4. Briefly vortex the tube and then do a quick spin (less than 5000xg) to concentrate the liquid

at the bottom.

5. Store the suspended plasmid at -20°C. The DNA is stable for at least one year from date of

shipping when stored at -20°C.

RefSeq: <u>NM 003864.3</u>

 RefSeq Size:
 1126 bp

 RefSeq ORF:
 663 bp

 Locus ID:
 8819

 UniProt ID:
 075446

Cytogenetics: 4q34.1

Protein Families: Druggable Genome, Transcription Factors

MW: 23.1 kDa

Gene Summary: Histone acetylation plays a key role in the regulation of eukaryotic gene expression. Histone

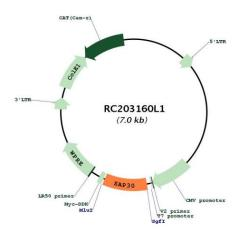
acetylation and deacetylation are catalyzed by multisubunit complexes. The protein encoded by this gene is a component of the histone deacetylase complex, which includes SIN3, SAP18,

HDAC1, HDAC2, RbAp46, RbAp48, and other polypeptides. This complex is active in

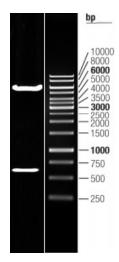
deacetylating core histone octamers, but inactive in deacetylating nucleosomal histones. A pseudogene of this gene is located on chromosome 3. [provided by RefSeq, Jul 2008]



Product images:



Circular map for RC203160L1



Double digestion of RC203160L1 using Sgfl and Mlul $\,$