

Product datasheet for RC203060L1

OriGene Technologies, Inc.

9620 Medical Center Drive, Ste 200 Rockville, MD 20850, US Phone: +1-888-267-4436 https://www.origene.com techsupport@origene.com EU: info-de@origene.com CN: techsupport@origene.cn

Plunc (BPIFA1) (NM_130852) Human Tagged Lenti ORF Clone

Product data:

Product Type: Expression Plasmids

Product Name: Plunc (BPIFA1) (NM_130852) Human Tagged Lenti ORF Clone

Tag: Myc-DDK

Symbol: Plunc

Synonyms: bA49G10.5; LUNX; NASG; PLUNC; SPLUNC1; SPURT

Mammalian Cell None

Selection:

Vector:pLenti-C-Myc-DDK (PS100064)E. coli Selection:Chloramphenicol (34 ug/mL)

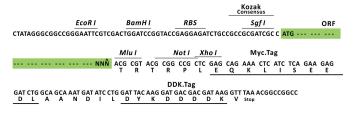
ORF Nucleotide The ORF insert of this clone is exactly the same as(RC203060).

Sequence:

Restriction Sites: Sgfl-Mlul

Cloning Scheme:





^{*} The last codon before the Stop codon of the ORF

ACCN: NM_130852

ORF Size: 768 bp



Plunc (BPIFA1) (NM_130852) Human Tagged Lenti ORF Clone - RC203060L1

OTI Disclaimer: The molecular sequence of this clone aligns with the gene accession number as a point of

reference only. However, individual transcript sequences of the same gene can differ through naturally occurring variations (e.g. polymorphisms), each with its own valid existence. This clone is substantially in agreement with the reference, but a complete review of all prevailing

variants is recommended prior to use. More info

OTI Annotation: This clone was engineered to express the complete ORF with an expression tag. Expression

varies depending on the nature of the gene.

Components: The ORF clone is ion-exchange column purified and shipped in a 2D barcoded Matrix tube

containing 10ug of transfection-ready, dried plasmid DNA (reconstitute with 100 ul of water).

Reconstitution Method: 1. Centrifuge at 5,000xg for 5min.

2. Carefully open the tube and add 100ul of sterile water to dissolve the DNA.

3. Close the tube and incubate for 10 minutes at room temperature.

4. Briefly vortex the tube and then do a quick spin (less than 5000xg) to concentrate the liquid

at the bottom.

20q11.21

5. Store the suspended plasmid at -20°C. The DNA is stable for at least one year from date of

shipping when stored at -20°C.

RefSeq: NM 130852.1

 RefSeq Size:
 1090 bp

 RefSeq ORF:
 771 bp

 Locus ID:
 51297

 UniProt ID:
 Q9NP55

Protein Families: Secreted Protein

MW: 26.7 kDa

Cytogenetics:

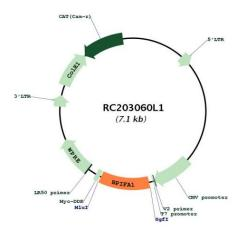
Gene Summary: This gene is the human homolog of murine plunc, and like the mouse gene, is specifically

expressed in the upper airways and nasopharyngeal regions. The encoded antimicrobial protein displays antibacterial activity against Gram-negative bacteria. It is thought to be involved in inflammatory responses to irritants in the upper airways and may also serve as a potential molecular marker for detection of micrometastasis in non-small-cell lung cancer. Multiple transcript variants resulting from alternative splicing in the 3' UTR have been

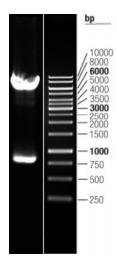
detected, but the full-length nature of only three are known. [provided by RefSeq, Aug 2014]



Product images:



Circular map for RC203060L1



Double digestion of RC203060L1 using Sgfl and Mlul $\,$