

Product datasheet for RC202949L4

9620 Medical Center Drive, Ste 200 Rockville, MD 20850, US Phone: +1-888-267-4436 https://www.origene.com techsupport@origene.com EU: info-de@origene.com CN: techsupport@origene.cn

OriGene Technologies, Inc.

AICDA (NM_020661) Human Tagged Lenti ORF Clone

Product data:

Product Type: Expression Plasmids

Product Name: AICDA (NM 020661) Human Tagged Lenti ORF Clone

Tag: mGFP Symbol: AICDA

Synonyms: AID; ARP2; CDA2; HEL-S-284; HIGM2

Mammalian Cell Puromycin

Selection:

Vector: pLenti-C-mGFP-P2A-Puro (PS100093)

E. coli Selection: Chloramphenicol (34 ug/mL)

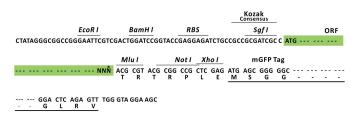
ORF Nucleotide The ORF insert of this clone is exactly the same as(RC202949).

Sequence:

Restriction Sites: Sgfl-Mlul

Cloning Scheme:





^{*} The last codon before the Stop codon of the ORF

ACCN: NM_020661

ORF Size: 594 bp





AICDA (NM_020661) Human Tagged Lenti ORF Clone - RC202949L4

OTI Disclaimer: The molecular sequence of this clone aligns with the gene accession number as a point of

reference only. However, individual transcript sequences of the same gene can differ through naturally occurring variations (e.g. polymorphisms), each with its own valid existence. This clone is substantially in agreement with the reference, but a complete review of all prevailing

variants is recommended prior to use. More info

OTI Annotation: This clone was engineered to express the complete ORF with an expression tag. Expression

varies depending on the nature of the gene.

Components: The ORF clone is ion-exchange column purified and shipped in a 2D barcoded Matrix tube

containing 10ug of transfection-ready, dried plasmid DNA (reconstitute with 100 ul of water).

Reconstitution Method: 1. Centrifuge at 5,000xg for 5min.

2. Carefully open the tube and add 100ul of sterile water to dissolve the DNA.

3. Close the tube and incubate for 10 minutes at room temperature.

4. Briefly vortex the tube and then do a quick spin (less than 5000xg) to concentrate the liquid

at the bottom.

5. Store the suspended plasmid at -20°C. The DNA is stable for at least one year from date of

shipping when stored at -20°C.

RefSeq: <u>NM 020661.1</u>, <u>NP 065712.1</u>

 RefSeq Size:
 2794 bp

 RefSeq ORF:
 597 bp

 Locus ID:
 57379

 UniProt ID:
 Q9GZX7

Cytogenetics: 12p13.31

Protein Families: Druggable Genome

Protein Pathways: Primary immunodeficiency

MW: 24 kDa

Gene Summary: This gene encodes a RNA-editing deaminase that is a member of the cytidine deaminase

family. AICDA is specifically expressed and active in germinal center-like B cells. In the germinal center, AICDA is involved in somatic hypermutation, gene conversion, and class-

switch recombination of immunoglobulin genes. An epigenetic role in neoplastic

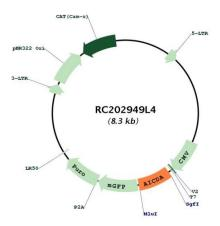
transformation and lymphoma progression has been experimentally ascribed to AICDA using

mouse models. Defects in this gene are the cause of autosomal recessive hyper-lgM

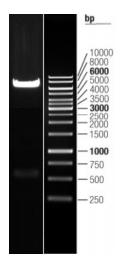
immunodeficiency syndrome type 2 (HIGM2). [provided by RefSeq, Jul 2020]



Product images:



Circular map for RC202949L4



Double digestion of RC202949L4 using Sgfl and Mlul