

#### Product datasheet for RC202936L4

# https://www.origene.com techsupport@origene.com

EU: info-de@origene.com CN: techsupport@origene.cn

Rockville, MD 20850, US Phone: +1-888-267-4436

OriGene Technologies, Inc. 9620 Medical Center Drive, Ste 200

### CLN8 (NM\_018941) Human Tagged Lenti ORF Clone

**Product data:** 

**Product Type: Expression Plasmids** 

**Product Name:** CLN8 (NM\_018941) Human Tagged Lenti ORF Clone

Tag: mGFP Symbol: CLN8

C8orf61; EPMR; TLCD6 Synonyms:

**Mammalian Cell** Puromycin

Selection:

Vector: pLenti-C-mGFP-P2A-Puro (PS100093)

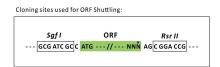
E. coli Selection: Chloramphenicol (34 ug/mL)

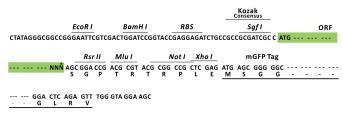
The ORF insert of this clone is exactly the same as(RC202936). **ORF Nucleotide** 

Sequence:

**Restriction Sites:** Sgfl-RsrII

**Cloning Scheme:** 





<sup>\*</sup> The last codon before the Stop codon of the ORF.

ACCN: NM\_018941

**ORF Size:** 858 bp





#### CLN8 (NM\_018941) Human Tagged Lenti ORF Clone - RC202936L4

**OTI Disclaimer:** The molecular sequence of this clone aligns with the gene accession number as a point of

reference only. However, individual transcript sequences of the same gene can differ through naturally occurring variations (e.g. polymorphisms), each with its own valid existence. This clone is substantially in agreement with the reference, but a complete review of all prevailing

variants is recommended prior to use. More info

**OTI Annotation:** This clone was engineered to express the complete ORF with an expression tag. Expression

varies depending on the nature of the gene.

**Components:** The ORF clone is ion-exchange column purified and shipped in a 2D barcoded Matrix tube

containing 10ug of transfection-ready, dried plasmid DNA (reconstitute with 100 ul of water).

**Reconstitution Method:** 1. Centrifuge at 5,000xg for 5min.

2. Carefully open the tube and add 100ul of sterile water to dissolve the DNA.

3. Close the tube and incubate for 10 minutes at room temperature.

4. Briefly vortex the tube and then do a quick spin (less than 5000xg) to concentrate the liquid

at the bottom.

5. Store the suspended plasmid at -20°C. The DNA is stable for at least one year from date of

shipping when stored at -20°C.

**RefSeq:** <u>NM 018941.2</u>

 RefSeq Size:
 7185 bp

 RefSeq ORF:
 861 bp

 Locus ID:
 2055

 UniProt ID:
 Q9UBY8

Cytogenetics: 8p23.3

Domains: TLC

**Protein Families:** Druggable Genome, Transmembrane

MW: 32.8 kDa

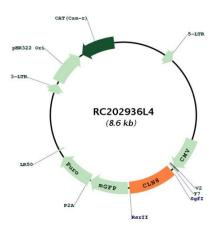
**Gene Summary:** This gene encodes a transmembrane protein belonging to a family of proteins containing TLC

domains, which are postulated to function in lipid synthesis, transport, or sensing. The protein localizes to the endoplasmic reticulum (ER), and may recycle between the ER and ER-Golgi intermediate compartment. Mutations in this gene are associated with a disorder characterized by progressive epilepsy with cognitive disabilities (EPMR), which is a subtype of neuronal ceroid lipofuscinoses (NCL). Patients with mutations in this gene have altered levels

of sphingolipid and phospholipids in the brain. [provided by RefSeq, Jul 2017]



## **Product images:**



Circular map for RC202936L4