

Product datasheet for RC202876L1

Phone: +1-888-267-4436 https://www.origene.com techsupport@origene.com EU: info-de@origene.com CN: techsupport@origene.cn

Rockville, MD 20850, US

OriGene Technologies, Inc. 9620 Medical Center Drive, Ste 200

NMT2 (NM_004808) Human Tagged Lenti ORF Clone

Product data:

Product Type: Expression Plasmids

Product Name: NMT2 (NM_004808) Human Tagged Lenti ORF Clone

Tag: Myc-DDK

Symbol: NMT2

Mammalian Cell None

Selection:

NOTIC

Vector:pLenti-C-Myc-DDK (PS100064)E. coli Selection:Chloramphenicol (34 ug/mL)

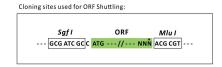
ORF Nucleotide

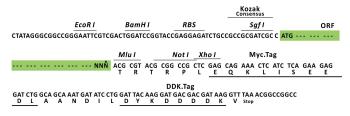
The ORF insert of this clone is exactly the same as(RC202876).

Sequence:

Restriction Sites: Sgfl-Mlul

Cloning Scheme:





^{*} The last codon before the Stop codon of the ORF.

ACCN: NM_004808

ORF Size: 1494 bp





NMT2 (NM_004808) Human Tagged Lenti ORF Clone - RC202876L1

OTI Disclaimer: The molecular sequence of this clone aligns with the gene accession number as a point of

reference only. However, individual transcript sequences of the same gene can differ through naturally occurring variations (e.g. polymorphisms), each with its own valid existence. This clone is substantially in agreement with the reference, but a complete review of all prevailing

variants is recommended prior to use. More info

OTI Annotation: This clone was engineered to express the complete ORF with an expression tag. Expression

varies depending on the nature of the gene.

Components: The ORF clone is ion-exchange column purified and shipped in a 2D barcoded Matrix tube

containing 10ug of transfection-ready, dried plasmid DNA (reconstitute with 100 ul of water).

Reconstitution Method: 1. Centrifuge at 5,000xg for 5min.

O60551

2. Carefully open the tube and add 100ul of sterile water to dissolve the DNA.

3. Close the tube and incubate for 10 minutes at room temperature.

4. Briefly vortex the tube and then do a quick spin (less than 5000xg) to concentrate the liquid

at the bottom.

5. Store the suspended plasmid at -20°C. The DNA is stable for at least one year from date of

shipping when stored at -20°C.

RefSeq: <u>NM 004808.2</u>

RefSeq Size:5004 bpRefSeq ORF:1497 bpLocus ID:9397

Cytogenetics: 10p13

Domains: NMT

UniProt ID:

Protein Families: Druggable Genome

MW: 57 kDa

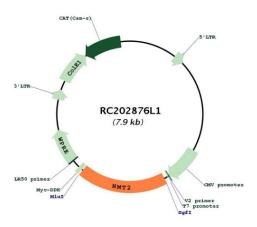
Gene Summary: This gene encodes one of two N-myristoyltransferase proteins. N-terminal myristoylation is a

lipid modification that is involved in regulating the function and localization of signaling proteins. The encoded protein catalyzes the addition of a myristoyl group to the N-terminal glycine residue of many signaling proteins, including the human immunodeficiency virus type 1 (HIV-1) proteins, Gag and Nef. Alternative splicing results in multiple transcript variants.

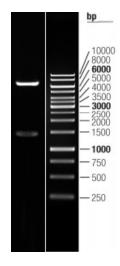
[provided by RefSeq, Apr 2015]



Product images:



Circular map for RC202876L1



Double digestion of RC202876L1 using Sgfl and Mlul $\,$