

## **Product datasheet for RC202783**

# VAMP3 (NM 004781) Human Tagged ORF Clone

### **Product data:**

**Product Type:** Expression Plasmids

**Product Name:** VAMP3 (NM\_004781) Human Tagged ORF Clone

Tag:Myc-DDKSymbol:VAMP3

Synonyms: CEB

Mammalian Cell Neomycin

Selection:

Vector:pCMV6-Entry (PS100001)E. coli Selection:Kanamycin (25 ug/mL)

ORF Nucleotide >RC202783 ORF sequence

Sequence: Red=Cloning site Blue=ORF Green=Tags(s)

TTTTGTAATACGACTCACTATAGGGCGGCCGGGAATTCGTCGACTGGATCCGGTACCGAGGAGATCTGCC

GCCGCGATCGCC

ATGTCTACAGGTCCAACTGCTGCCACTGGCAGTAATCGAAGACTTCAGCAGACACAAAATCAAGTAGATG AGGTGGTGGACATAATGCGAGTTAACGTGGACAAGGTTCTGGAAAGAGACCAGAAGCTCTCTGAGTTAGA CGACCGTGCAGACGCACTGCAGGCAGGCGCTTCTCAATTTGAAACGAGCGCAGCCAAGTTGAAGAGGAAA TATTGGTGGAAGAATTGCAAGATGTGGGCAATCGGGATTACTGTTCTGGTTATCTTCATCATCATCATCA

**TCGTGTGGGTTGTCTCTTCA** 

**ACGCGT**ACGCGGCCGCTCGAGCAGAAACTCATCTCAGAAGAGGATCTGGCAGCAAATGATATCCTGGATT

ACAAGGATGACGACGATAAGGTTTAA

**Protein Sequence:** >RC202783 protein sequence

Red=Cloning site Green=Tags(s)

MSTGPTAATGSNRRLQQTQNQVDEVVDIMRVNVDKVLERDQKLSELDDRADALQAGASQFETSAAKLKRK

YWWKNCKMWAIGITVLVIFIIIIIVWVVSS

TRTRPLEQKLISEEDLAANDILDYKDDDDKV

Chromatograms: <a href="https://cdn.origene.com/chromatograms/mk6050">https://cdn.origene.com/chromatograms/mk6050</a> d06.zip

**Restriction Sites:** Sgfl-Mlul



**OriGene Technologies, Inc.** 9620 Medical Center Drive, Ste 200

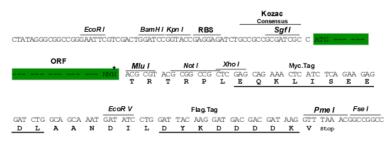
CN: techsupport@origene.cn

Rockville, MD 20850, US Phone: +1-888-267-4436 https://www.origene.com techsupport@origene.com EU: info-de@origene.com



#### **Cloning Scheme:**





<sup>\*</sup> The last codon before the Stop codon of the ORF

**ACCN:** NM\_004781

ORF Size: 300 bp

OTI Disclaimer: The molecular sequence of this clone aligns with the gene accession number as a point of

reference only. However, individual transcript sequences of the same gene can differ through naturally occurring variations (e.g. polymorphisms), each with its own valid existence. This clone is substantially in agreement with the reference, but a complete review of all prevailing

variants is recommended prior to use. More info

**OTI Annotation:** This clone was engineered to express the complete ORF with an expression tag. Expression

varies depending on the nature of the gene.

**Components:** The ORF clone is ion-exchange column purified and shipped in a 2D barcoded Matrix tube

containing 10ug of transfection-ready, dried plasmid DNA (reconstitute with 100 ul of water).

**Reconstitution Method:** 1. Centrifuge at 5,000xg for 5min.

2. Carefully open the tube and add 100ul of sterile water to dissolve the DNA.

3. Close the tube and incubate for 10 minutes at room temperature.

4. Briefly vortex the tube and then do a quick spin (less than 5000xg) to concentrate the liquid

at the bottom.

5. Store the suspended plasmid at -20°C. The DNA is stable for at least one year from date of

shipping when stored at -20°C.

RefSeq: <u>NM 004781.4</u>

RefSeq Size: 2225 bp
RefSeq ORF: 303 bp
Locus ID: 9341



UniProt ID: Q15836
Cytogenetics: 1p36.23

**Domains:** synaptobrevin

**Protein Families:** Transmembrane

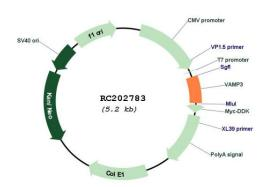
**Protein Pathways:** SNARE interactions in vesicular transport

**MW:** 11.3 kDa

Gene Summary: Synaptobrevins/VAMPs, syntaxins, and the 25-kD synaptosomal-associated protein are the


main components of a protein complex involved in the docking and/or fusion of synaptic vesicles with the presynaptic membrane. This gene is a member of the vesicle-associated membrane protein (VAMP)/synaptobrevin family. Because of its high homology to other known VAMPs, its broad tissue distribution, and its subcellular localization, the protein encoded by this gene was shown to be the human equivalent of the rodent cellubrevin. In platelets the protein resides on a compartment that is not mobilized to the plasma membrane on calcium or thrombin stimulation. [provided by RefSeq, Jul 2008]

## **Product images:**



Circular map for RC202783





Western blot validation of overexpression lysate (Cat# [LY401501]) using anti-DDK antibody (Cat# [TA50011-100]). Left: Cell lysates from untransfected HEK293T cells; Right: Cell lysates from HEK293T cells transfected with RC202783 using transfection reagent MegaTran 2.0 (Cat# [TT210002]).