

Product datasheet for RC202726L3

9620 Medical Center Drive, Ste 200 Rockville, MD 20850, US Phone: +1-888-267-4436 https://www.origene.com techsupport@origene.com EU: info-de@origene.com CN: techsupport@origene.cn

OriGene Technologies, Inc.

CLIC3 (NM_004669) Human Tagged Lenti ORF Clone

Product data:

Product Type: Expression Plasmids

Product Name: CLIC3 (NM_004669) Human Tagged Lenti ORF Clone

Tag: Myc-DDK
Symbol: CLIC3

Mammalian Cell Puromycin

Selection:

Vector:

pLenti-C-Myc-DDK-P2A-Puro (PS100092)

E. coli Selection: Chloramphenicol (34 ug/mL)

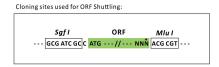
ORF Nucleotide The ORF insert of this clo

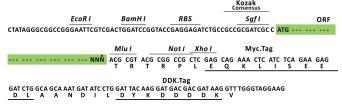
Sequence:

The ORF insert of this clone is exactly the same as(RC202726).

Restriction Sites: Sgfl-Mlul

Cloning Scheme:





^{*} The last codon before the Stop codon of the ORF.

ACCN: NM_004669

ORF Size: 708 bp



CLIC3 (NM_004669) Human Tagged Lenti ORF Clone - RC202726L3

OTI Disclaimer: The molecular sequence of this clone aligns with the gene accession number as a point of

reference only. However, individual transcript sequences of the same gene can differ through naturally occurring variations (e.g. polymorphisms), each with its own valid existence. This clone is substantially in agreement with the reference, but a complete review of all prevailing

variants is recommended prior to use. More info

OTI Annotation: This clone was engineered to express the complete ORF with an expression tag. Expression

varies depending on the nature of the gene.

Components: The ORF clone is ion-exchange column purified and shipped in a 2D barcoded Matrix tube

containing 10ug of transfection-ready, dried plasmid DNA (reconstitute with 100 ul of water).

Reconstitution Method: 1. Centrifuge at 5,000xg for 5min.

2. Carefully open the tube and add 100ul of sterile water to dissolve the DNA.

3. Close the tube and incubate for 10 minutes at room temperature.

4. Briefly vortex the tube and then do a quick spin (less than 5000xg) to concentrate the liquid

at the bottom.

5. Store the suspended plasmid at -20°C. The DNA is stable for at least one year from date of

shipping when stored at -20°C.

RefSeq: <u>NM 004669.2</u>

RefSeq Size: 813 bp RefSeq ORF: 711 bp

Locus ID: 9022

 UniProt ID:
 095833

 Cytogenetics:
 9q34.3

Protein Families: Druggable Genome, Ion Channels: Other

MW: 26.6 kDa

Gene Summary: Chloride channels are a diverse group of proteins that regulate fundamental cellular

processes including stabilization of cell membrane potential, transepithelial transport, maintenance of intracellular pH, and regulation of cell volume. Chloride intracellular channel

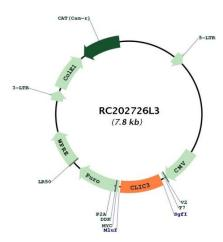
3 is a member of the p64 family and is predominantly localized in the nucleus and stimulates chloride ion channel activity. In addition, this protein may participate in cellular growth

control, based on its association with ERK7, a member of the MAP kinase family. [provided by

RefSeq, Jul 2008]



Product images:



Circular map for RC202726L3