

Product datasheet for RC202713L2

9620 Medical Center Drive, Ste 200 Rockville, MD 20850, US Phone: +1-888-267-4436 https://www.origene.com techsupport@origene.com EU: info-de@origene.com CN: techsupport@origene.cn

OriGene Technologies, Inc.

NDUFS4 (NM_002495) Human Tagged Lenti ORF Clone

Product data:

Product Type: Expression Plasmids

Product Name: NDUFS4 (NM_002495) Human Tagged Lenti ORF Clone

Tag: mGFP
Symbol: NDUFS4

Synonyms: AQDQ; CI-18; CI-18 kDa; CI-AQDQ; MC1DN1

Mammalian Cell None

Selection:

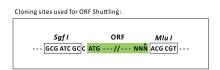
Vector:pLenti-C-mGFP (PS100071)E. coli Selection:Chloramphenicol (34 ug/mL)

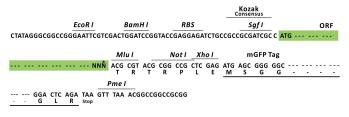
ORF Nucleotide The ORF insert of this clone is exactly the same as(RC202713).

Sequence:

Restriction Sites: Sgfl-Mlul

Cloning Scheme:





st The last codon before the Stop codon of the ORF.

ACCN: NM_002495

ORF Size: 525 bp





NDUFS4 (NM_002495) Human Tagged Lenti ORF Clone - RC202713L2

OTI Disclaimer: The molecular sequence of this clone aligns with the gene accession number as a point of

reference only. However, individual transcript sequences of the same gene can differ through naturally occurring variations (e.g. polymorphisms), each with its own valid existence. This clone is substantially in agreement with the reference, but a complete review of all prevailing

variants is recommended prior to use. More info

OTI Annotation: This clone was engineered to express the complete ORF with an expression tag. Expression

varies depending on the nature of the gene.

Components: The ORF clone is ion-exchange column purified and shipped in a 2D barcoded Matrix tube

containing 10ug of transfection-ready, dried plasmid DNA (reconstitute with 100 ul of water).

Reconstitution Method: 1. Centrifuge at 5,000xg for 5min.

5q11.2

2. Carefully open the tube and add 100ul of sterile water to dissolve the DNA.

3. Close the tube and incubate for 10 minutes at room temperature.

4. Briefly vortex the tube and then do a quick spin (less than 5000xg) to concentrate the liquid

at the bottom.

5. Store the suspended plasmid at -20°C. The DNA is stable for at least one year from date of

shipping when stored at -20°C.

RefSeq: NM 002495.1

 RefSeq Size:
 676 bp

 RefSeq ORF:
 528 bp

 Locus ID:
 4724

 UniProt ID:
 043181

Domains: ETC CI 21

Cytogenetics:

Protein Families: Druggable Genome

Protein Pathways: Alzheimer's disease, Huntington's disease, Metabolic pathways, Oxidative phosphorylation,

Parkinson's disease

MW: 20.1 kDa

Gene Summary: This gene encodes an nuclear-encoded accessory subunit of the mitochondrial membrane

respiratory chain NADH dehydrogenase (complex I, or NADH:ubiquinone oxidoreductase).

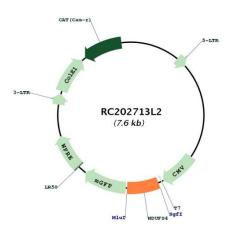
Complex I removes electrons from NADH and passes them to the electron acceptor

ubiquinone. Mutations in this gene can cause mitochondrial complex I deficiencies such as Leigh syndrome. Alternative splicing results in multiple transcript variants. [provided by

RefSeq, Dec 2015]



Product images:



Circular map for RC202713L2