

### **Product datasheet for RC202555L1**

#### 9620 Medical Center Drive, Ste 200 Rockville, MD 20850, US Phone: +1-888-267-4436 https://www.origene.com techsupport@origene.com EU: info-de@origene.com

CN: techsupport@origene.cn

OriGene Technologies, Inc.

## GTF2H4 (NM\_001517) Human Tagged Lenti ORF Clone

**Product data:** 

**Product Type:** Expression Plasmids

**Product Name:** GTF2H4 (NM\_001517) Human Tagged Lenti ORF Clone

Tag: Myc-DDK
Symbol: GTF2H4

**Synonyms:** P52; TFB2; TFIIH

Mammalian Cell None

Selection:

Vector:pLenti-C-Myc-DDK (PS100064)E. coli Selection:Chloramphenicol (34 ug/mL)

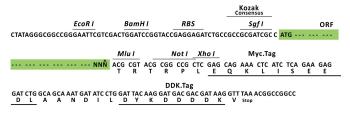
ORF Nucleotide The ORF insert of this clone is exactly the same as(RC202555).

Sequence:

**Restriction Sites:** Sgfl-Mlul

**Cloning Scheme:** 





st The last codon before the Stop codon of the ORF.

**ACCN:** NM\_001517

ORF Size: 1386 bp





#### GTF2H4 (NM\_001517) Human Tagged Lenti ORF Clone - RC202555L1

**OTI Disclaimer:** The molecular sequence of this clone aligns with the gene accession number as a point of

reference only. However, individual transcript sequences of the same gene can differ through naturally occurring variations (e.g. polymorphisms), each with its own valid existence. This clone is substantially in agreement with the reference, but a complete review of all prevailing

variants is recommended prior to use. More info

**OTI Annotation:** This clone was engineered to express the complete ORF with an expression tag. Expression

varies depending on the nature of the gene.

**Components:** The ORF clone is ion-exchange column purified and shipped in a 2D barcoded Matrix tube

containing 10ug of transfection-ready, dried plasmid DNA (reconstitute with 100 ul of water).

**Reconstitution Method:** 1. Centrifuge at 5,000xg for 5min.

2. Carefully open the tube and add 100ul of sterile water to dissolve the DNA.

3. Close the tube and incubate for 10 minutes at room temperature.

4. Briefly vortex the tube and then do a quick spin (less than 5000xg) to concentrate the liquid

at the bottom.

5. Store the suspended plasmid at -20°C. The DNA is stable for at least one year from date of

shipping when stored at -20°C.

**RefSeq:** <u>NM 001517.4</u>

 RefSeq Size:
 1736 bp

 RefSeq ORF:
 1389 bp

 Locus ID:
 2968

 UniProt ID:
 Q92759

Cytogenetics: 6p21.33

Domains: Tfb2

**Protein Families:** Druggable Genome, Transcription Factors

**Protein Pathways:** Basal transcription factors, Nucleotide excision repair

MW: 52.2 kDa

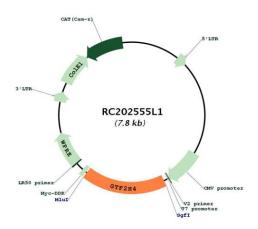
Gene Summary: Component of the general transcription and DNA repair factor IIH (TFIIH) core complex, which

is involved in general and transcription-coupled nucleotide excision repair (NER) of damaged DNA and, when complexed to CAK, in RNA transcription by RNA polymerase II. In NER, TFIIH acts by opening DNA around the lesion to allow the excision of the damaged oligonucleotide and its replacement by a new DNA fragment. In transcription, TFIIH has an essential role in transcription initiation. When the pre-initiation complex (PIC) has been established, TFIIH is required for promoter opening and promoter escape. Phosphorylation of the C-terminal tail (CTD) of the largest subunit of RNA polymerase II by the kinase module CAK controls the

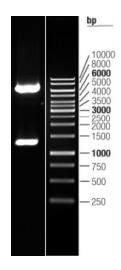
initiation of transcription.[UniProtKB/Swiss-Prot Function]



# **Product images:**



Circular map for RC202555L1



Double digestion of RC202555L1 using Sgfl and Mlul