

Product datasheet for RC202260L2

Rockville, MD 20850, US Phone: +1-888-267-4436 https://www.origene.com techsupport@origene.com EU: info-de@origene.com CN: techsupport@origene.cn

OriGene Technologies, Inc. 9620 Medical Center Drive, Ste 200

HBP1 (NM_012257) Human Tagged Lenti ORF Clone

Product data:

Product Type: Expression Plasmids

Product Name: HBP1 (NM 012257) Human Tagged Lenti ORF Clone

Tag: mGFP
Symbol: HBP1
Mammalian Cell None

Selection:

Vector: pLenti-C-mGFP (PS100071)

E. coli Selection: Chloramphenicol (34 ug/mL)

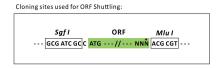
ORF Nucleotide

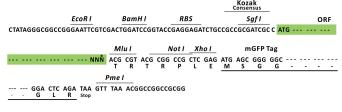
The ORF insert of this clone is exactly the same as(RC202260).

Sequence:

Restriction Sites: Sgfl-Mlul

Cloning Scheme:





^{*} The last codon before the Stop codon of the ORF.

ACCN: NM_012257

ORF Size: 1542 bp



HBP1 (NM_012257) Human Tagged Lenti ORF Clone - RC202260L2

OTI Disclaimer: The molecular sequence of this clone aligns with the gene accession number as a point of

reference only. However, individual transcript sequences of the same gene can differ through naturally occurring variations (e.g. polymorphisms), each with its own valid existence. This clone is substantially in agreement with the reference, but a complete review of all prevailing

variants is recommended prior to use. More info

OTI Annotation: This clone was engineered to express the complete ORF with an expression tag. Expression

varies depending on the nature of the gene.

Components: The ORF clone is ion-exchange column purified and shipped in a 2D barcoded Matrix tube

containing 10ug of transfection-ready, dried plasmid DNA (reconstitute with 100 ul of water).

Reconstitution Method: 1. Centrifuge at 5,000xg for 5min.

2. Carefully open the tube and add 100ul of sterile water to dissolve the DNA.

3. Close the tube and incubate for 10 minutes at room temperature.

4. Briefly vortex the tube and then do a quick spin (less than 5000xg) to concentrate the liquid

at the bottom.

5. Store the suspended plasmid at -20°C. The DNA is stable for at least one year from date of

shipping when stored at -20°C.

RefSeq: <u>NM 012257.3</u>

 RefSeq Size:
 2858 bp

 RefSeq ORF:
 1545 bp

 Locus ID:
 26959

 UniProt ID:
 060381

Cytogenetics: 7q22.3

Domains: HMG, AXH

Protein Families: Transcription Factors

MW: 57.6 kDa

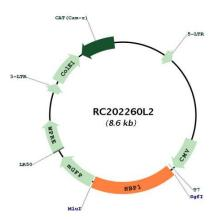
Gene Summary: Transcriptional repressor that binds to the promoter region of target genes. Plays a role in

the regulation of the cell cycle and of the Wnt pathway. Binds preferentially to the sequence 5'-TTCATTCATTCA-3'. Binding to the H1F0 promoter is enhanced by interaction with RB1.

Disrupts the interaction between DNA and TCF4.[UniProtKB/Swiss-Prot Function]



Product images:



Circular map for RC202260L2