

Product datasheet for RC202101L1

OriGene Technologies, Inc.

9620 Medical Center Drive, Ste 200 Rockville, MD 20850, US Phone: +1-888-267-4436 https://www.origene.com techsupport@origene.com EU: info-de@origene.com CN: techsupport@origene.cn

RIP140 (NRIP1) (NM_003489) Human Tagged Lenti ORF Clone

Product data:

Product Type: Expression Plasmids

Product Name: RIP140 (NRIP1) (NM_003489) Human Tagged Lenti ORF Clone

Tag: Myc-DDK Symbol: RIP140

Synonyms: CAKUT3; RIP140

Mammalian Cell None

Selection:

Vector:pLenti-C-Myc-DDK (PS100064)E. coli Selection:Chloramphenicol (34 ug/mL)

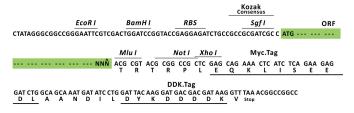
ORF Nucleotide The ORF insert of this clone is exactly the same as(RC202101).

Sequence:

Restriction Sites: Sgfl-Mlul

Cloning Scheme:





^{*} The last codon before the Stop codon of the ORF.

ACCN: NM_003489

ORF Size: 3474 bp





RIP140 (NRIP1) (NM_003489) Human Tagged Lenti ORF Clone - RC202101L1

OTI Disclaimer: The molecular sequence of this clone aligns with the gene accession number as a point of

reference only. However, individual transcript sequences of the same gene can differ through naturally occurring variations (e.g. polymorphisms), each with its own valid existence. This clone is substantially in agreement with the reference, but a complete review of all prevailing

variants is recommended prior to use. More info

OTI Annotation: This clone was engineered to express the complete ORF with an expression tag. Expression

varies depending on the nature of the gene.

Components: The ORF clone is ion-exchange column purified and shipped in a 2D barcoded Matrix tube

containing 10ug of transfection-ready, dried plasmid DNA (reconstitute with 100 ul of water).

Reconstitution Method: 1. Centrifuge at 5,000xg for 5min.

2. Carefully open the tube and add 100ul of sterile water to dissolve the DNA.

3. Close the tube and incubate for 10 minutes at room temperature.

4. Briefly vortex the tube and then do a quick spin (less than 5000xg) to concentrate the liquid

at the bottom.

5. Store the suspended plasmid at -20°C. The DNA is stable for at least one year from date of

shipping when stored at -20°C.

RefSeq: <u>NM 003489.2</u>

RefSeq Size: 7556 bp
RefSeq ORF: 3477 bp
Locus ID: 8204

UniProt ID: P48552

Cytogenetics: 21q11.2-q21.1

Protein Families: Druggable Genome, Transcription Factors

MW: 127 kDa

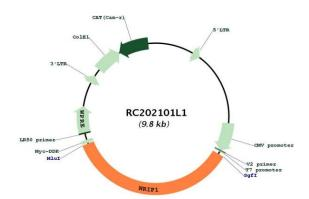
Gene Summary: Nuclear receptor interacting protein 1 (NRIP1) is a nuclear protein that specifically interacts

with the hormone-dependent activation domain AF2 of nuclear receptors. Also known as RIP140, this protein modulates transcriptional activity of the estrogen receptor. [provided by

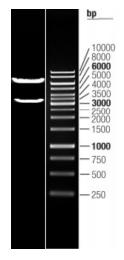
RefSeq, Jul 2008]



Product images:



Circular map for RC202101L1



Double digestion of RC202101L1 using Sgfl and Mlul