

Product datasheet for RC202043L4

OriGene Technologies, Inc.

9620 Medical Center Drive, Ste 200 Rockville, MD 20850, US Phone: +1-888-267-4436 https://www.origene.com techsupport@origene.com EU: info-de@origene.com CN: techsupport@origene.cn

Glycogenin 2 (GYG2) (NM_001079855) Human Tagged Lenti ORF Clone

Product data:

Product Type: Expression Plasmids

Product Name: Glycogenin 2 (GYG2) (NM_001079855) Human Tagged Lenti ORF Clone

Tag: mGFP

Symbol: Glycogenin 2
Synonyms: GN-2; GN2
Mammalian Cell Puromycin

Selection:

Vector: pLenti-C-mGFP-P2A-Puro (PS100093)

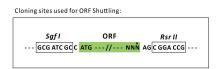
E. coli Selection: Chloramphenicol (34 ug/mL)

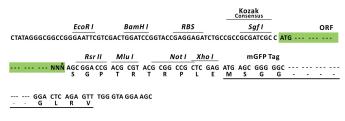
ORF Nucleotide The ORF insert of this clone is exactly the same as(RC202043).

Sequence:

Restriction Sites: Sgfl-Rsrll

Cloning Scheme:





^{*} The last codon before the Stop codon of the ORF

ACCN: NM_001079855

ORF Size: 1410 bp



Glycogenin 2 (GYG2) (NM_001079855) Human Tagged Lenti ORF Clone - RC202043L4

OTI Disclaimer: The molecular sequence of this clone aligns with the gene accession number as a point of

reference only. However, individual transcript sequences of the same gene can differ through naturally occurring variations (e.g. polymorphisms), each with its own valid existence. This clone is substantially in agreement with the reference, but a complete review of all prevailing

variants is recommended prior to use. More info

OTI Annotation: This clone was engineered to express the complete ORF with an expression tag. Expression

varies depending on the nature of the gene.

Components: The ORF clone is ion-exchange column purified and shipped in a 2D barcoded Matrix tube

containing 10ug of transfection-ready, dried plasmid DNA (reconstitute with 100 ul of water).

Reconstitution Method: 1. Centrifuge at 5,000xg for 5min.

2. Carefully open the tube and add 100ul of sterile water to dissolve the DNA.

3. Close the tube and incubate for 10 minutes at room temperature.

4. Briefly vortex the tube and then do a quick spin (less than 5000xg) to concentrate the liquid

at the bottom.

5. Store the suspended plasmid at -20°C. The DNA is stable for at least one year from date of

shipping when stored at -20°C.

RefSeq: <u>NM 001079855.1</u>, <u>NP 001073324.1</u>

 RefSeq Size:
 3318 bp

 RefSeq ORF:
 1413 bp

 Locus ID:
 8908

 UniProt ID:
 015488

Cytogenetics: Xp22.33

MW: 52 kDa

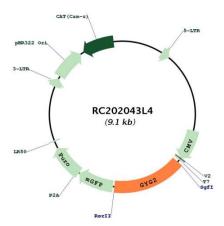
Gene Summary: This gene encodes a member of the the glycogenin family. Glycogenin is a self-glucosylating

protein involved in the initiation reactions of glycogen biosynthesis. A gene on chromosome 3 encodes the muscle glycogenin and this X-linked gene encodes the glycogenin mainly present in liver; both are involved in blood glucose homeostasis. This gene has a short version on chromosome Y, which is 3' truncated and can not make a functional protein. Multiple alternatively spliced transcript variants encoding different isoforms have been identified.

[provided by RefSeq, May 2010]



Product images:



Circular map for RC202043L4