

Product datasheet for RC202035L2

OriGene Technologies, Inc.

9620 Medical Center Drive, Ste 200 Rockville, MD 20850, US Phone: +1-888-267-4436 https://www.origene.com techsupport@origene.com EU: info-de@origene.com CN: techsupport@origene.cn

Tryptophan rich protein (WRB) (NM_004627) Human Tagged Lenti ORF Clone

Product data:

Product Type: Expression Plasmids

Product Name: Tryptophan rich protein (WRB) (NM_004627) Human Tagged Lenti ORF Clone

Tag: mGFP

Symbol: Tryptophan rich protein

Synonyms: CHD5; WRB

Mammalian Cell None

Selection:

Vector: pLenti-C-mGFP (PS100071)

E. coli Selection: Chloramphenicol (34 ug/mL)

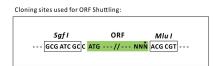
ORF Nucleotide

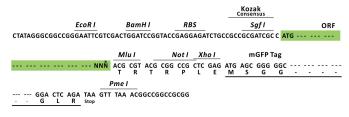
The ORF insert of this clone is exactly the same as(RC202035).

Sequence:

Restriction Sites: Sgfl-Mlul

Cloning Scheme:





st The last codon before the Stop codon of the ORF.

ACCN: NM_004627

ORF Size: 522 bp





Tryptophan rich protein (WRB) (NM_004627) Human Tagged Lenti ORF Clone - RC202035L2

OTI Disclaimer: The molecular sequence of this clone aligns with the gene accession number as a point of

reference only. However, individual transcript sequences of the same gene can differ through naturally occurring variations (e.g. polymorphisms), each with its own valid existence. This clone is substantially in agreement with the reference, but a complete review of all prevailing

variants is recommended prior to use. More info

OTI Annotation: This clone was engineered to express the complete ORF with an expression tag. Expression

varies depending on the nature of the gene.

Components: The ORF clone is ion-exchange column purified and shipped in a 2D barcoded Matrix tube

containing 10ug of transfection-ready, dried plasmid DNA (reconstitute with 100 ul of water).

Reconstitution Method: 1. Centrifuge at 5,000xg for 5min.

2. Carefully open the tube and add 100ul of sterile water to dissolve the DNA.

3. Close the tube and incubate for 10 minutes at room temperature.

4. Briefly vortex the tube and then do a quick spin (less than 5000xg) to concentrate the liquid

at the bottom.

5. Store the suspended plasmid at -20°C. The DNA is stable for at least one year from date of

shipping when stored at -20°C.

RefSeq: <u>NM 004627.2</u>

 RefSeq Size:
 1580 bp

 RefSeq ORF:
 525 bp

 Locus ID:
 7485

 UniProt ID:
 000258

Cytogenetics: 21q22.2

Domains:

Protein Families: Transmembrane

CHD5

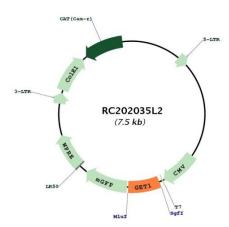
MW: 19.8 kDa

Gene Summary: This gene is located in the candidate region for congenital heart disease (CHD) in Down

syndrome (DS). It encodes a basic protein that functions as a receptor that promotes insertion of tail-anchored proteins in the endoplasmic reticulum membrane. This gene is located at a maternally-methylated differentially methylated region (DMR); however, its transcription may be biallelic, not imprinted. Alternative splicing results in different transcript variants. A pseudogene has been defined on chromosome 4. [provided by RefSeq, Apr 2017]



Product images:



Circular map for RC202035L2