

## **Product datasheet for RC201787L2**

#### OriGene Technologies, Inc.

9620 Medical Center Drive, Ste 200 Rockville, MD 20850, US Phone: +1-888-267-4436 https://www.origene.com techsupport@origene.com EU: info-de@origene.com CN: techsupport@origene.cn

### DPAGT1 (NM\_001382) Human Tagged Lenti ORF Clone

#### **Product data:**

**Product Type:** Expression Plasmids

**Product Name:** DPAGT1 (NM\_001382) Human Tagged Lenti ORF Clone

Tag: mGFP Symbol: DPAGT1

Synonyms: ALG7; CDG-Ij; CDG1J; CMS13; CMSTA2; D11S366; DGPT; DPAGT2; G1PT; GPT; UAGT;

**UGAT** 

**Mammalian Cell** 

Selection:

None

Vector:pLenti-C-mGFP (PS100071)E. coli Selection:Chloramphenicol (34 ug/mL)

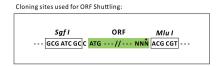
**ORF Nucleotide** 

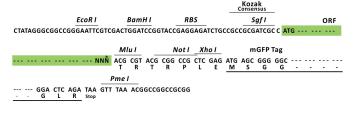
The ORF insert of this clone is exactly the same as(RC201787).

Sequence:

**Restriction Sites:** Sgfl-Mlul

**Cloning Scheme:** 





<sup>\*</sup> The last codon before the Stop codon of the ORF.

**ACCN:** NM\_001382 **ORF Size:** 1224 bp





#### DPAGT1 (NM\_001382) Human Tagged Lenti ORF Clone - RC201787L2

**OTI Disclaimer:** The molecular sequence of this clone aligns with the gene accession number as a point of

reference only. However, individual transcript sequences of the same gene can differ through naturally occurring variations (e.g. polymorphisms), each with its own valid existence. This clone is substantially in agreement with the reference, but a complete review of all prevailing

variants is recommended prior to use. More info

**OTI Annotation:** This clone was engineered to express the complete ORF with an expression tag. Expression

varies depending on the nature of the gene.

**Components:** The ORF clone is ion-exchange column purified and shipped in a 2D barcoded Matrix tube

containing 10ug of transfection-ready, dried plasmid DNA (reconstitute with 100 ul of water).

**Reconstitution Method:** 1. Centrifuge at 5,000xg for 5min.

2. Carefully open the tube and add 100ul of sterile water to dissolve the DNA.

3. Close the tube and incubate for 10 minutes at room temperature.

4. Briefly vortex the tube and then do a quick spin (less than 5000xg) to concentrate the liquid

at the bottom.

5. Store the suspended plasmid at -20°C. The DNA is stable for at least one year from date of

shipping when stored at -20°C.

**RefSeq:** <u>NM 001382.2</u>

RefSeq Size: 2150 bp
RefSeq ORF: 1227 bp
Locus ID: 1798

UniProt ID: Q9H3H5

Cytogenetics: 11q23.3

Domains: Glycos\_transf\_4
Protein Families: Transmembrane

**Protein Pathways:** Metabolic pathways, N-Glycan biosynthesis

MW: 46.1 kDa

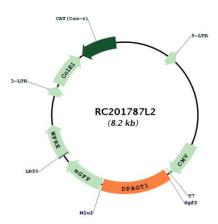
**Gene Summary:** The protein encoded by this gene is an enzyme that catalyzes the first step in the dolichol-

linked oligosaccharide pathway for glycoprotein biosynthesis. This enzyme belongs to the glycosyltransferase family 4. This protein is an integral membrane protein of the endoplasmic reticulum. The congenital disorder of glycosylation type Ij is caused by mutation in the gene

encoding this enzyme. [provided by RefSeq, Jul 2008]



# **Product images:**



Circular map for RC201787L2