

## Product datasheet for RC201678L4

#### Rockville, MD 20850, US Phone: +1-888-267-4436 https://www.origene.com techsupport@origene.com EU: info-de@origene.com CN: techsupport@origene.cn

OriGene Technologies, Inc. 9620 Medical Center Drive, Ste 200

## PGAM5 (NM\_138575) Human Tagged Lenti ORF Clone

**Product data:** 

**Product Type: Expression Plasmids** 

**Product Name:** PGAM5 (NM\_138575) Human Tagged Lenti ORF Clone

Tag: mGFP Symbol: PGAM5

BXLBV68 Synonyms: **Mammalian Cell** 

Selection:

Puromycin

Vector: pLenti-C-mGFP-P2A-Puro (PS100093)

E. coli Selection: Chloramphenicol (34 ug/mL)

**ORF Nucleotide** 

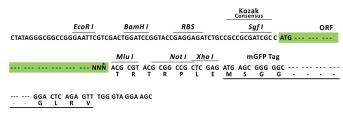
Sequence:

The ORF insert of this clone is exactly the same as(RC201678).

**Restriction Sites:** Sgfl-Mlul

**Cloning Scheme:** 





<sup>\*</sup> The last codon before the Stop codon of the ORF.

ACCN: NM\_138575

**ORF Size:** 765 bp





### PGAM5 (NM\_138575) Human Tagged Lenti ORF Clone - RC201678L4

**OTI Disclaimer:** The molecular sequence of this clone aligns with the gene accession number as a point of

reference only. However, individual transcript sequences of the same gene can differ through naturally occurring variations (e.g. polymorphisms), each with its own valid existence. This clone is substantially in agreement with the reference, but a complete review of all prevailing

variants is recommended prior to use. More info

**OTI Annotation:** This clone was engineered to express the complete ORF with an expression tag. Expression

varies depending on the nature of the gene.

**Components:** The ORF clone is ion-exchange column purified and shipped in a 2D barcoded Matrix tube

containing 10ug of transfection-ready, dried plasmid DNA (reconstitute with 100 ul of water).

**Reconstitution Method:** 1. Centrifuge at 5,000xg for 5min.

2. Carefully open the tube and add 100ul of sterile water to dissolve the DNA.

3. Close the tube and incubate for 10 minutes at room temperature.

4. Briefly vortex the tube and then do a quick spin (less than 5000xg) to concentrate the liquid

at the bottom.

5. Store the suspended plasmid at -20°C. The DNA is stable for at least one year from date of

shipping when stored at -20°C.

**RefSeq:** <u>NM 138575.1</u>

 RefSeq Size:
 1194 bp

 RefSeq ORF:
 768 bp

 Locus ID:
 192111

 UniProt ID:
 Q96HS1

 Cytogenetics:
 12q24.33

**Protein Families:** Transmembrane

MW: 28 kDa

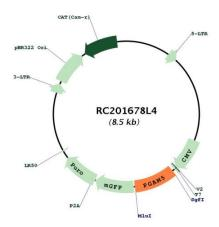
**Gene Summary:** Displays phosphatase activity for serine/threonine residues, and, dephosphorylates and

activates MAP3K5 kinase. Has apparently no phosphoglycerate mutase activity. May be regulator of mitochondrial dynamics. Substrate for a KEAP1-dependent ubiquitin ligase complex. Contributes to the repression of NFE2L2-dependent gene expression. Acts as a central mediator for programmed necrosis induced by TNF, by reactive oxygen species and

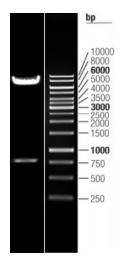
by calcium ionophore.[UniProtKB/Swiss-Prot Function]



# **Product images:**



Circular map for RC201678L4



Double digestion of RC201678L4 using Sgfl and Mul