

## Product datasheet for RC201669L4

#### OriGene Technologies, Inc.

9620 Medical Center Drive, Ste 200 Rockville, MD 20850, US Phone: +1-888-267-4436 https://www.origene.com techsupport@origene.com EU: info-de@origene.com CN: techsupport@origene.cn

## Gigaxonin (GAN) (NM\_022041) Human Tagged Lenti ORF Clone

#### **Product data:**

**Product Type:** Expression Plasmids

Product Name: Gigaxonin (GAN) (NM\_022041) Human Tagged Lenti ORF Clone

Tag: mGFP

Symbol: Gigaxonin

Synonyms: GAN1; GIG; KLHL16

Mammalian Cell Puromycin

Selection:

**Vector:** pLenti-C-mGFP-P2A-Puro (PS100093)

Sgfl-Mlul


E. coli Selection: Chloramphenicol (34 ug/mL)

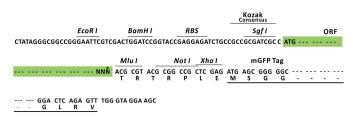
ORF Nucleotide The ORF insert of this clone is exactly the same as(RC201669).

Sequence:

Restriction Sites: Cloning Scheme:

Cloning sites used for ORF Shuttling:





<sup>\*</sup> The last codon before the Stop codon of the ORF

ACCN: NM\_022041

ORF Size: 1791 bp





### Gigaxonin (GAN) (NM\_022041) Human Tagged Lenti ORF Clone - RC201669L4

**OTI Disclaimer:** The molecular sequence of this clone aligns with the gene accession number as a point of

reference only. However, individual transcript sequences of the same gene can differ through naturally occurring variations (e.g. polymorphisms), each with its own valid existence. This clone is substantially in agreement with the reference, but a complete review of all prevailing

variants is recommended prior to use. More info

**OTI Annotation:** This clone was engineered to express the complete ORF with an expression tag. Expression

varies depending on the nature of the gene.

**Components:** The ORF clone is ion-exchange column purified and shipped in a 2D barcoded Matrix tube

containing 10ug of transfection-ready, dried plasmid DNA (reconstitute with 100 ul of water).

**Reconstitution Method:** 1. Centrifuge at 5,000xg for 5min.

2. Carefully open the tube and add 100ul of sterile water to dissolve the DNA.

3. Close the tube and incubate for 10 minutes at room temperature.

4. Briefly vortex the tube and then do a quick spin (less than 5000xg) to concentrate the liquid

at the bottom.

5. Store the suspended plasmid at -20°C. The DNA is stable for at least one year from date of

shipping when stored at -20°C.

**RefSeq:** <u>NM 022041.3</u>

 RefSeq Size:
 4544 bp

 RefSeq ORF:
 1794 bp

 Locus ID:
 8139

UniProt ID: Q9H2C0
Cytogenetics: 16q23.2

**Domains:** BTB, Kelch

**Protein Families:** Druggable Genome

**MW:** 67.6 kDa

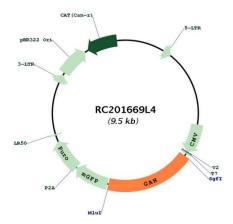
**Gene Summary:** This gene encodes a member of the cytoskeletal BTB/kelch (Broad-Complex, Tramtrack and

Bric a brac) repeat family. The encoded protein plays a role in neurofilament architecture and is involved in mediating the ubiquitination and degradation of some proteins. Defects in this

gene are a cause of giant axonal neuropathy (GAN). [provided by RefSeq, Oct 2008]



# **Product images:**



Circular map for RC201669L4