

Product datasheet for RC200674L1

9620 Medical Center Drive, Ste 200 Rockville, MD 20850, US Phone: +1-888-267-4436 https://www.origene.com techsupport@origene.com EU: info-de@origene.com CN: techsupport@origene.cn

OriGene Technologies, Inc.

IFNGR2 (NM_005534) Human Tagged Lenti ORF Clone

Product data:

Product Type: Expression Plasmids

Product Name: IFNGR2 (NM_005534) Human Tagged Lenti ORF Clone

Tag: Myc-DDK
Symbol: IFNGR2

Synonyms: AF-1; IFGR2; IFNGT1; IMD28

Mammalian Cell None

Selection:

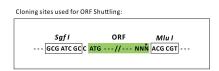
Vector:pLenti-C-Myc-DDK (PS100064)E. coli Selection:Chloramphenicol (34 ug/mL)

ORF Nucleotide The ORF insert of this clone is exactly the same as(RC200674).

Sequence:

Restriction Sites: Sgfl-Mlul

Cloning Scheme:





st The last codon before the Stop codon of the ORF.

ACCN: NM_005534

ORF Size: 1011 bp





IFNGR2 (NM_005534) Human Tagged Lenti ORF Clone - RC200674L1

OTI Disclaimer: The molecular sequence of this clone aligns with the gene accession number as a point of

reference only. However, individual transcript sequences of the same gene can differ through naturally occurring variations (e.g. polymorphisms), each with its own valid existence. This clone is substantially in agreement with the reference, but a complete review of all prevailing

variants is recommended prior to use. More info

OTI Annotation: This clone was engineered to express the complete ORF with an expression tag. Expression

varies depending on the nature of the gene.

Components: The ORF clone is ion-exchange column purified and shipped in a 2D barcoded Matrix tube

containing 10ug of transfection-ready, dried plasmid DNA (reconstitute with 100 ul of water).

Reconstitution Method: 1. Centrifuge at 5,000xg for 5min.

2. Carefully open the tube and add 100ul of sterile water to dissolve the DNA.

3. Close the tube and incubate for 10 minutes at room temperature.

4. Briefly vortex the tube and then do a quick spin (less than 5000xg) to concentrate the liquid

at the bottom.

5. Store the suspended plasmid at -20°C. The DNA is stable for at least one year from date of

shipping when stored at -20°C.

RefSeq: <u>NM 005534.2</u>

 RefSeq Size:
 2219 bp

 RefSeq ORF:
 1014 bp

 Locus ID:
 3460

 UniProt ID:
 P38484

Domains: FN3

Cytogenetics:

Protein Families: Druggable Genome, Transmembrane

21q22.11

Protein Pathways: Cytokine-cytokine receptor interaction, Jak-STAT signaling pathway, Natural killer cell

mediated cytotoxicity

MW: 37.81 kDa

Gene Summary: This gene (IFNGR2) encodes the non-ligand-binding beta chain of the gamma interferon

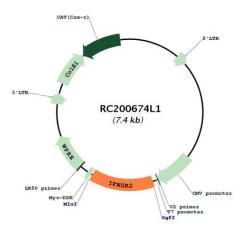
receptor. Human interferon-gamma receptor is a heterodimer of IFNGR1 and IFNGR2. Defects in IFNGR2 are a cause of mendelian susceptibility to mycobacterial disease (MSMD), also known as familial disseminated atypical mycobacterial infection. MSMD is a genetically

heterogeneous disease with autosomal recessive, autosomal dominant or X-linked

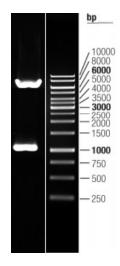
inheritance. [provided by RefSeq, Jul 2008]



Product images:



Circular map for RC200674L1



Double digestion of RC200674L1 using Sgfl and Mlul