

Product datasheet for RC200533L1

ESD (NM_001984) Human Tagged Lenti ORF Clone

Product data:

Product Type: Expression Plasmids

Product Name: ESD (NM_001984) Human Tagged Lenti ORF Clone

Tag: Myc-DDK

Symbol: ESD Synonyms: FGH

Mammalian Cell None

Selection:

Vector:pLenti-C-Myc-DDK (PS100064)E. coli Selection:Chloramphenicol (34 ug/mL)

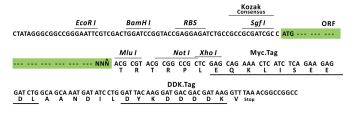
ORF Nucleotide The ORF insert of this clone is exactly the same as(RC200533).

Sequence:

Restriction Sites: Sgfl-Mlul

Cloning Scheme:





 $[\]ensuremath{^*}$ The last codon before the Stop codon of the ORF.

ACCN: NM_001984

ORF Size: 846 bp



OriGene Technologies, Inc. 9620 Medical Center Drive, Ste 200

CN: techsupport@origene.cn

Rockville, MD 20850, US Phone: +1-888-267-4436 https://www.origene.com techsupport@origene.com EU: info-de@origene.com



ESD (NM_001984) Human Tagged Lenti ORF Clone - RC200533L1

OTI Disclaimer: The molecular sequence of this clone aligns with the gene accession number as a point of

reference only. However, individual transcript sequences of the same gene can differ through naturally occurring variations (e.g. polymorphisms), each with its own valid existence. This clone is substantially in agreement with the reference, but a complete review of all prevailing

variants is recommended prior to use. More info

OTI Annotation: This clone was engineered to express the complete ORF with an expression tag. Expression

varies depending on the nature of the gene.

Components: The ORF clone is ion-exchange column purified and shipped in a 2D barcoded Matrix tube

containing 10ug of transfection-ready, dried plasmid DNA (reconstitute with 100 ul of water).

Reconstitution Method: 1. Centrifuge at 5,000xg for 5min.

2. Carefully open the tube and add 100ul of sterile water to dissolve the DNA.

3. Close the tube and incubate for 10 minutes at room temperature.

4. Briefly vortex the tube and then do a quick spin (less than 5000xg) to concentrate the liquid

at the bottom.

5. Store the suspended plasmid at -20°C. The DNA is stable for at least one year from date of

shipping when stored at -20°C.

RefSeq: <u>NM 001984.1</u>, <u>NP 001975.1</u>

 RefSeq Size:
 1208 bp

 RefSeq ORF:
 849 bp

 Locus ID:
 2098

 UniProt ID:
 P10768

Cytogenetics: 13q14.2

MW: 31.5 kDa

Gene Summary: This gene encodes a serine hydrolase that belongs to the esterase D family. The encoded

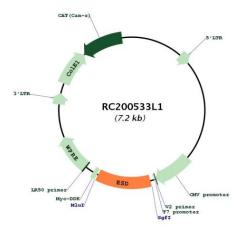
enzyme is active toward numerous substrates including O-acetylated sialic acids, and it may

be involved in the recycling of sialic acids. This gene is used as a genetic marker for

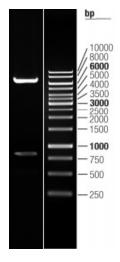
retinoblastoma and Wilson's disease. [provided by RefSeq, Feb 2009]



Product images:



Circular map for RC200533L1



Double digestion of RC200533L1 using Sgfl and Mlul