

Product datasheet for RC200310L3

9620 Medical Center Drive, Ste 200 Rockville, MD 20850, US Phone: +1-888-267-4436 https://www.origene.com techsupport@origene.com EU: info-de@origene.com

CN: techsupport@origene.cn

OriGene Technologies, Inc.

STUB1 (NM_005861) Human Tagged Lenti ORF Clone

Product data:

Product Type: Expression Plasmids

Product Name: STUB1 (NM_005861) Human Tagged Lenti ORF Clone

Tag: Myc-DDK
Symbol: STUB1

Synonyms: CHIP; HSPABP2; NY-CO-7; SCA48; SCAR16; SDCCAG7; UBOX1

Mammalian Cell Puromycin

Selection:

Vector: pLenti-C-Myc-DDK-P2A-Puro (PS100092)

E. coli Selection: Chloramphenicol (34 ug/mL)

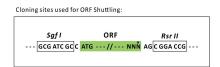
ORF Nucleotide The ORF insert of this clone is exactly the same as(RC200310).

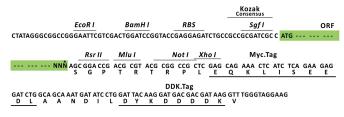
Sgfl-RsrII

Sequence:

ariec.

Restriction Sites: Cloning Scheme:





^{*} The last codon before the Stop codon of the ORF.

ACCN: NM_005861

ORF Size: 909 bp





STUB1 (NM_005861) Human Tagged Lenti ORF Clone - RC200310L3

OTI Disclaimer: The molecular sequence of this clone aligns with the gene accession number as a point of

reference only. However, individual transcript sequences of the same gene can differ through naturally occurring variations (e.g. polymorphisms), each with its own valid existence. This clone is substantially in agreement with the reference, but a complete review of all prevailing

variants is recommended prior to use. More info

OTI Annotation: This clone was engineered to express the complete ORF with an expression tag. Expression

varies depending on the nature of the gene.

Components: The ORF clone is ion-exchange column purified and shipped in a 2D barcoded Matrix tube

containing 10ug of transfection-ready, dried plasmid DNA (reconstitute with 100 ul of water).

Reconstitution Method: 1. Centrifuge at 5,000xg for 5min.

2. Carefully open the tube and add 100ul of sterile water to dissolve the DNA.

3. Close the tube and incubate for 10 minutes at room temperature.

4. Briefly vortex the tube and then do a quick spin (less than 5000xg) to concentrate the liquid

at the bottom.

5. Store the suspended plasmid at -20°C. The DNA is stable for at least one year from date of

shipping when stored at -20°C.

RefSeq: <u>NM 005861.2</u>

 RefSeq Size:
 1650 bp

 RefSeq ORF:
 912 bp

 Locus ID:
 10273

 UniProt ID:
 Q9UNE7

Cytogenetics: 16p13.3

Domains: TPR, U-box

Protein Families: Druggable Genome

Protein Pathways: Ubiquitin mediated proteolysis

MW: 34.9 kDa

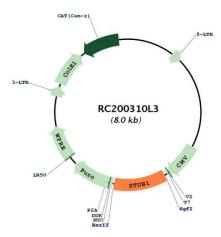
Gene Summary: This gene encodes a protein containing tetratricopeptide repeat and a U-box that functions

as a ubiquitin ligase/cochaperone. The encoded protein binds to and ubiquitinates shock cognate 71 kDa protein (Hspa8) and DNA polymerase beta (Polb), among other targets. Mutations in this gene cause spinocerebellar ataxia, autosomal recessive 16. Alternative splicing results in multiple transcript variants. There is a pseudogene for this gene on

chromosome 2. [provided by RefSeq, Jun 2014]



Product images:



Circular map for RC200310L3