

Product datasheet for RC200306L4

OriGene Technologies, Inc.

9620 Medical Center Drive, Ste 200 Rockville, MD 20850, US Phone: +1-888-267-4436 https://www.origene.com techsupport@origene.com EU: info-de@origene.com CN: techsupport@origene.cn

RNA terminal phosphate cyclase like 1 (RCL1) (NM_005772) Human Tagged Lenti ORF Clone

Product data:

Product Type: Expression Plasmids

Product Name: RNA terminal phosphate cyclase like 1 (RCL1) (NM_005772) Human Tagged Lenti ORF Clone

Tag: mGFP

Symbol: RNA terminal phosphate cyclase like 1

Synonyms: RNAC; RPCL1

Mammalian Cell Puromycin

Selection:

Vector: pLenti-C-mGFP-P2A-Puro (PS100093)

E. coli Selection: Chloramphenicol (34 ug/mL)


ORF Nucleotide The ORF insert of this clo

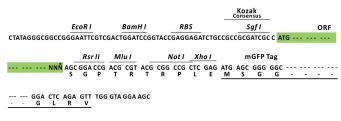
Sequence:

The ORF insert of this clone is exactly the same as(RC200306).

Restriction Sites: Sgfl-Rsrll

Cloning Scheme:





^{*} The last codon before the Stop codon of the ORF

ACCN: NM_005772

ORF Size: 1119 bp



RNA terminal phosphate cyclase like 1 (RCL1) (NM_005772) Human Tagged Lenti ORF Clone – RC200306L4

OTI Disclaimer: The molecular sequence of this clone aligns with the gene accession number as a point of

reference only. However, individual transcript sequences of the same gene can differ through naturally occurring variations (e.g. polymorphisms), each with its own valid existence. This clone is substantially in agreement with the reference, but a complete review of all prevailing

variants is recommended prior to use. More info

OTI Annotation: This clone was engineered to express the complete ORF with an expression tag. Expression

varies depending on the nature of the gene.

Components: The ORF clone is ion-exchange column purified and shipped in a 2D barcoded Matrix tube

containing 10ug of transfection-ready, dried plasmid DNA (reconstitute with 100 ul of water).

Reconstitution Method: 1. Centrifuge at 5,000xg for 5min.

2. Carefully open the tube and add 100ul of sterile water to dissolve the DNA.

3. Close the tube and incubate for 10 minutes at room temperature.

4. Briefly vortex the tube and then do a quick spin (less than 5000xg) to concentrate the liquid

at the bottom.

5. Store the suspended plasmid at -20°C. The DNA is stable for at least one year from date of

shipping when stored at -20°C.

RefSeq: <u>NM 005772.2</u>

RefSeq Size:2198 bpRefSeq ORF:1122 bpLocus ID:10171

UniProt ID: Q9Y2P8

Cytogenetics: 9p24.1

Domains: RTC

MW: 40.8 kDa

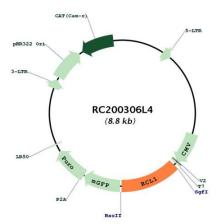
Gene Summary: Does not have cyclase activity. Plays a role in 40S-ribosomal-subunit biogenesis in the early

pre-rRNA processing steps at sites A0, A1 and A2 that are required for proper maturation of

the 18S RNA (By similarity).[UniProtKB/Swiss-Prot Function]



Product images:



Circular map for RC200306L4