

Product datasheet for RC200171L1

9620 Medical Center Drive, Ste 200 Rockville, MD 20850, US Phone: +1-888-267-4436 https://www.origene.com techsupport@origene.com EU: info-de@origene.com CN: techsupport@origene.cn

OriGene Technologies, Inc.

DUSP23 (NM_017823) Human Tagged Lenti ORF Clone

Product data:

Product Type: Expression Plasmids

Product Name: DUSP23 (NM_017823) Human Tagged Lenti ORF Clone

Tag: Myc-DDK
Symbol: DUSP23

Synonyms: DUSP25; LDP-3; LDP3; MOSP; VHZ

Mammalian Cell None

Selection:

Vector:pLenti-C-Myc-DDK (PS100064)E. coli Selection:Chloramphenicol (34 ug/mL)

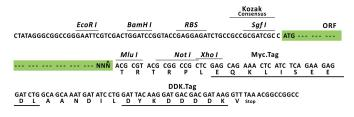
ORF Nucleotide The ORF insert of this clone is exactly the same as(RC200171).

Sequence:

Restriction Sites: Sgfl-Mlul

Cloning Scheme:





st The last codon before the Stop codon of the ORF.

ACCN: NM_017823

ORF Size: 450 bp





DUSP23 (NM_017823) Human Tagged Lenti ORF Clone - RC200171L1

OTI Disclaimer: The molecular sequence of this clone aligns with the gene accession number as a point of

reference only. However, individual transcript sequences of the same gene can differ through naturally occurring variations (e.g. polymorphisms), each with its own valid existence. This clone is substantially in agreement with the reference, but a complete review of all prevailing

variants is recommended prior to use. More info

OTI Annotation: This clone was engineered to express the complete ORF with an expression tag. Expression

varies depending on the nature of the gene.

Components: The ORF clone is ion-exchange column purified and shipped in a 2D barcoded Matrix tube

containing 10ug of transfection-ready, dried plasmid DNA (reconstitute with 100 ul of water).

Reconstitution Method: 1. Centrifuge at 5,000xg for 5min.

2. Carefully open the tube and add 100ul of sterile water to dissolve the DNA.

3. Close the tube and incubate for 10 minutes at room temperature.

4. Briefly vortex the tube and then do a quick spin (less than 5000xg) to concentrate the liquid

at the bottom.

5. Store the suspended plasmid at -20°C. The DNA is stable for at least one year from date of

shipping when stored at -20°C.

RefSeq: <u>NM 017823.3</u>

 RefSeq Size:
 718 bp

 RefSeq ORF:
 453 bp

 Locus ID:
 54935

 UniProt ID:
 Q9BVJ7

 Cytogenetics:
 1q23.2

Domains: DSPc, PTPc motif

Protein Families: Druggable Genome, Phosphatase

MW: 16.6 kDa

Gene Summary: Protein phosphatase that mediates dephosphorylation of proteins phosphorylated on Tyr

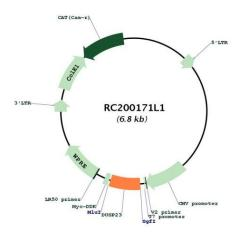
and Ser/Thr residues. In vitro, it can dephosphorylate p44-ERK1 (MAPK3) but not p54 SAPK-

beta (MAPK10) in vitro. Able to enhance activation of JNK and p38 (MAPK14).

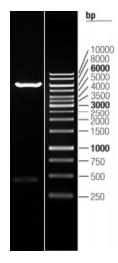
[UniProtKB/Swiss-Prot Function]



Product images:



Circular map for RC200171L1



Double digestion of RC200171L1 using Sgfl and Mlul