

## **Product datasheet for RA18033-100**

## **TCF4 Rabbit Polyclonal Antibody**

## **Product data:**

**Product Type:** Primary Antibodies

Applications: IF, IP, WB

Reactivity: Human, Mouse, Rat

**Host:** Rabbit

Clonality: Polyclonal

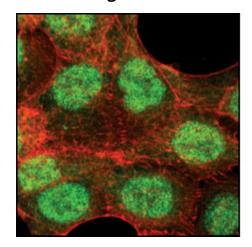
Formulation: State: Aff - Purified

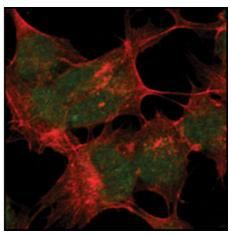
Gene Name: transcription factor 4

Database Link: Entrez Gene 6925 Human

**Synonyms:** Transcription factor 4, TCF-4, ITF-2, SEF2, SEF-2

## **Product images:**





TCF4 (C9B9) staining of HCT-116 cells (left) or SHSY-5Y cells (right) using TCF4 (C9B9) Rabbit mAb (green). Actin filaments have been labeled with Alexa Fluor® 555 phalloidin (red).

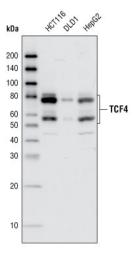
OriGene Technologies, Inc.

Rockville, MD 20850, US Phone: +1-888-267-4436 techsupport@origene.com EU: info-de@origene.com CN: techsupport@origene.cn

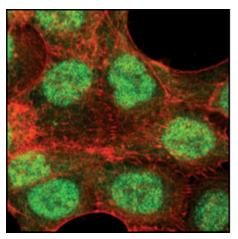
9620 Medical Center Drive, Ste 200

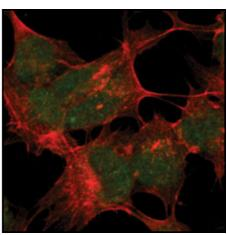




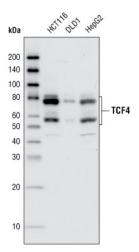


Western blot analysis of total cell lysates from HCT116, DLD1 and HepG2 cells using TCF4 (C9B9) Rabbit mAb.





TCF4 (C9B9) staining of HCT-116 cells (left) or SHSY-5Y cells (right) using TCF4 (C9B9) Rabbit mAb (green). Actin filaments have been labeled with Alexa Fluor® 555 phalloidin (red).



Western blot analysis of total cell lysates from HCT116, DLD1 and HepG2 cells using TCF4 (C9B9) Rabbit mAb.