

## Product datasheet for MR228600

## Lgals8 (NM\_001291057) Mouse Tagged ORF Clone

## **Product data:**

## OriGene Technologies, Inc.

9620 Medical Center Drive, Ste 200 Rockville, MD 20850, US Phone: +1-888-267-4436 https://www.origene.com techsupport@origene.com EU: info-de@origene.com CN: techsupport@origene.cn

Product Type:	Expression Plasmids
Product Name:	Lgals8 (NM_001291057) Mouse Tagged ORF Clone
Tag:	Myc-DDK
Symbol:	Lgals8
Synonyms:	1200015E08Rik; Al326142; D13Ertd524e; Lgals-8
Vector:	pCMV6-Entry (PS100001)
E. coli Selection:	Kanamycin (25 ug/mL)
Cell Selection:	Neomycin
ORF Nucleotide Sequence:	>MR228600 representing NM_001291057 Red=Cloning site Blue=ORF Green=Tags(s)
	TTTTGTAATACGACTCACTATAGGGCGGCCGGGAATTCGTCGACTGGATCCGGTACCGAGGA

TTTTGTAATACGACTCACTATAGGGCGGCCGGGAATTCGTCGACTGGATCCGGTACCGAGGAGATCTGCC GCC<mark>GCGATCGC</mark>C

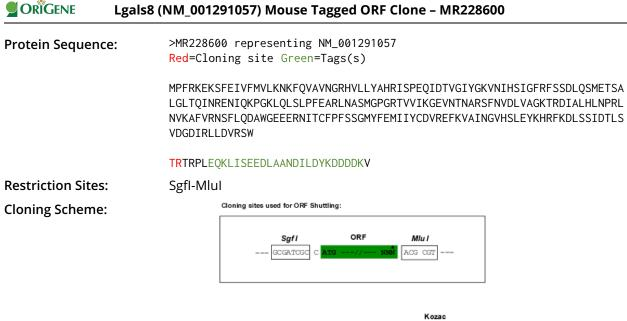
ATGCCCTTCAGAAAAGAAAAGTCCTTTGAGATCGTGTTCATGGTGCTCAAGAACAAATTCCAGGTGGCTG TGAACGGAAGGCATGTTCTGCTGTACGCCCACAGGATCAGCCCGGAGCAGATCGACACAGTGGGCATCTA CGGCAAAGTGAACATCCACTCCATCGGGTTCAGATTCAGCTCGGATTTACAGAGTATGGAAACATCTGCT CTGGGACTGAACACAGATAAACAGAGAGAATATACAAAAGCCAGGCAAGCTCCAGCTGAGCCTGCCATTTG AAGCAAGGTTGAATGCCTCCATGGGTCCTGGACGAACCGTTGTCATTAAAGGGGAAGTGAACACCAATGC CCGAAGCTTTAATGTTGACCTAGTGGCAGGAAAAACAAGGGATATCGCTCTGCACTTGAACCCACGCCTC AATGTGAAAGCATTTGTAAGAAATTCCTTTCTTCAGGATGCCTGGGGAGAAGAGGGAGAAAATATTACCT GCTTCCCATTTAGTTCTGGGATGTACTTTGAGATGATAATCTACTGTGATGTCCGGGAATTCAAGGTTGC TATAAATGGTGTGCACAGCCTGGAGTACAAACAAGAGATTTAAAGACCTAAGCAGTATTGATACACTATCA GTCGATGGTAATCCGTTTGCTGGATGAACAACAAGAGACCTAAGCAGTATTGATACACTATCA GTCGATGGTAATCCGTTTGCTGGATGTAAGAACTGG

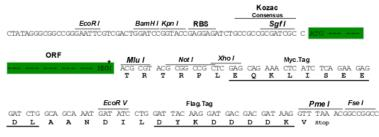
ACGCGTACGCGGCCGCTCGAGCAGAAACTCATCTCAGAAGAGGATCTGGCAGCAAATGATATCCTGGATT ACAAGGATGACGACGATAAGGTTTAA




View online »

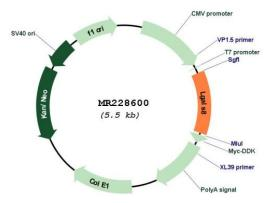
This product is to be used for laboratory only. Not for diagnostic or therapeutic use. ©2022 OriGene Technologies, Inc., 9620 Medical Center Drive, Ste 200, Rockville, MD 20850, US





Plasmid Map:





 ACCN:
 NM\_001291057

 ORF Size:
 669 bp

This product is to be used for laboratory only. Not for diagnostic or therapeutic use. ©2022 OriGene Technologies, Inc., <u>9620 Medical Center Drive, Ste 200, Rockville, MD 20850, US</u>

<b>GRIGENE</b> Lgals8	(NM_001291057) Mouse Tagged ORF Clone – MR228600
OTI Disclaimer:	The molecular sequence of this clone aligns with the gene accession number as a point of reference only. However, individual transcript sequences of the same gene can differ through naturally occurring variations (e.g. polymorphisms), each with its own valid existence. This clone is substantially in agreement with the reference, but a complete review of all prevailing variants is recommended prior to use. <u>More info</u>
OTI Annotation:	This clone was engineered to express the complete ORF with an expression tag. Expression varies depending on the nature of the gene.
Components:	The ORF clone is ion-exchange column purified and shipped in a 2D barcoded Matrix tube containing 10ug of transfection-ready, dried plasmid DNA (reconstitute with 100 ul of water).
Reconstitution Method:	<ol> <li>Centrifuge at 5,000xg for 5min.</li> <li>Carefully open the tube and add 100ul of sterile water to dissolve the DNA.</li> <li>Close the tube and incubate for 10 minutes at room temperature.</li> <li>Briefly vortex the tube and then do a quick spin (less than 5000xg) to concentrate the liquid at the bottom.</li> <li>Store the suspended plasmid at -20°C. The DNA is stable for at least one year from date of shipping when stored at -20°C.</li> </ol>
RefSeq:	<u>NM 001291057.1, NP 001277986.1</u>
RefSeq Size:	2718 bp
RefSeq ORF:	672 bp
Locus ID:	56048
Cytogenetics:	13 4.64 cM
MW:	25.9 kDa
Gene Summary:	Beta-galactoside-binding lectin that acts as a sensor of membrane damage caused by infection and restricts the proliferation of infecting pathogens by targeting them for autophagy. Detects membrane rupture by binding beta-galactoside ligands located on the lumenal side of the endosome membrane; these ligands becoming exposed to the cytoplasm following rupture. Restricts infection by initiating autophagy via interaction with CALCOCO2/NDP52. Required to restrict infection of bacterial invasion such as S.typhimurium. Also required to restrict infection of Picornaviridae viruses. Has a marked preference for 3'-O- sialylated and 3'-O-sulfated glycans.[UniProtKB/Swiss-Prot Function]

This product is to be used for laboratory only. Not for diagnostic or therapeutic use. ©2022 OriGene Technologies, Inc., 9620 Medical Center Drive, Ste 200, Rockville, MD 20850, US