

Product datasheet for MR228465

Hmgb3 (NM 001293624) Mouse Tagged ORF Clone

Product data:

Product Type: Expression Plasmids

Product Name: Hmgb3 (NM_001293624) Mouse Tagged ORF Clone

Tag: Myc-DDK Hmgb3 Symbol:

Synonyms: Hmg2a; Hmg4 Neomycin

Mammalian Cell

Selection:

Vector:

pCMV6-Entry (PS100001)

E. coli Selection: Kanamycin (25 ug/mL) **ORF Nucleotide** >MR228465 ORF sequence

Red=Cloning site Blue=ORF Green=Tags(s) Sequence:

TTTTGTAATACGACTCACTATAGGGCGGCCGGGAATTCGTCGACTGGATCCGGTACCGAGGAGATCTGCC

GCCGCGATCGCC

ATGGCTAAAGGTGACCCCAAGAAACCAAAGGGCAAGATGTCTGCTTATGCCTTCTTTGTGCAGACATGCA GGGAAGAACATAAGAAGAAAAACCCAGAGGTTCCCGTCAATTTTGCTGAGTTCTCCAAGAAGTGCTCGGA GAGGTGGAAGACCATGTCTAGCAAAGAGAAATCAAAGTTTGATGAAATGGCAAAGGCAGATAAAGTCCGA TATGATCGGGAGATGAAAGATTATGGACCAGCTAAAGGAGGCAAGAAGAAGAAGAACCCCAAATGCCCCCA AAAGACCTCCGTCTGGATTTTTCTTATTCTGCTCTGAATTCCGCCCCAAGATCAAATCCACAAACCCTGG CATCTCCATTGGAGATGTGGCAAAAAAGCTGGGTGAGATGTGGAATAACTTAAGTGACAATGAAAAGCAG CCTTATGTCACCAAGGCAGCAAAGCTGAAGGAGAAGTATGAGAAGGATGTTGCTGACTATAAGTCTAAAG

GGAAGAGGAAGAGGAGGAAGAGAGAAGATGAA

ACGCGTACGCGGCCGCTCGAGCAGAAACTCATCTCAGAAGAGGATCTGGCAGCAAATGATATCCTGGATT

ACAAGGATGACGACGATAAGGTTTAA

>MR228465 protein sequence **Protein Sequence:**

Red=Cloning site Green=Tags(s)

MAKGDPKKPKGKMSAYAFFVQTCREEHKKKNPEVPVNFAEFSKKCSERWKTMSSKEKSKFDEMAKADKVR YDREMKDYGPAKGGKKKKDPNAPKRPPSGFFLFCSEFRPKIKSTNPGISIGDVAKKLGEMWNNLSDNEKO

PYVTKAAKLKEKYEKDVADYKSKGKFDGAKGPAKVARKKVEEEEEEEEEEEEEEEE

TRTRPLEQKLISEEDLAANDILDYKDDDDK**V**



OriGene Technologies, Inc. 9620 Medical Center Drive, Ste 200

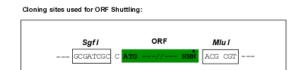
CN: techsupport@origene.cn

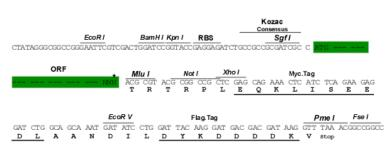
Rockville, MD 20850, US Phone: +1-888-267-4436 https://www.origene.com techsupport@origene.com EU: info-de@origene.com



Restriction Sites: Sgfl-Mlul

Cloning Scheme:





^{*} The last codon before the Stop codon of the ORF

ACCN: NM_001293624

ORF Size: 603 bp

OTI Disclaimer: The molecular sequence of this clone aligns with the gene accession number as a point of

reference only. However, individual transcript sequences of the same gene can differ through naturally occurring variations (e.g. polymorphisms), each with its own valid existence. This clone is substantially in agreement with the reference, but a complete review of all prevailing

variants is recommended prior to use. More info

OTI Annotation: This clone was engineered to express the complete ORF with an expression tag. Expression

varies depending on the nature of the gene.

Components: The ORF clone is ion-exchange column purified and shipped in a 2D barcoded Matrix tube

containing 10ug of transfection-ready, dried plasmid DNA (reconstitute with 100 ul of water).

Reconstitution Method: 1. Centrifuge at 5,000xg for 5min.

2. Carefully open the tube and add 100ul of sterile water to dissolve the DNA.

3. Close the tube and incubate for 10 minutes at room temperature.

4. Briefly vortex the tube and then do a quick spin (less than 5000xg) to concentrate the liquid

at the bottom.

5. Store the suspended plasmid at -20°C. The DNA is stable for at least one year from date of

shipping when stored at -20°C.

RefSeq: <u>NM 001293624.1, NP 001280553.1</u>

RefSeq Size: 1569 bp
RefSeq ORF: 603 bp
Locus ID: 15354
UniProt ID: 054879



Cytogenetics: X A7.3 MW: 23 kDa

Gene Summary: Multifunctional protein with various roles in different cellular compartments. May act in a

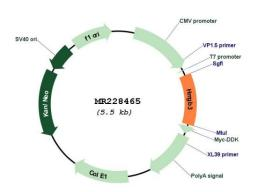
redox sensitive manner. Associates with chromatin and binds DNA with a preference to non-canonical DNA structures such as single-stranded DNA. Can bent DNA and enhance DNA flexibility by looping thus providing a mechanism to promote activities on various gene promoters (By similarity). Proposed to be involved in the innate immune response to nucleic

acids by acting as a cytoplasmic promiscuous immunogenic DNA/RNA sensor (PubMed:19890330). Negatively regulates B-cell and myeloid cell differentiation. In

hematopoietic stem cells may regulate the balance between self-renewal and differentiation.

Involved in negative regulation of canonical Wnt signaling (PubMed:12714519, PubMed:15358624, PubMed:16945912).[UniProtKB/Swiss-Prot Function]

Product images:



Circular map for MR228465