

Product datasheet for MR227775

Ghrl (NM 001286405) Mouse Tagged ORF Clone

Product data:

Product Type: Expression Plasmids

Product Name: Ghrl (NM_001286405) Mouse Tagged ORF Clone

Tag: Myc-DDK

Symbol: Ghrl

Synonyms: 2210006E23Rik; Gh; Ghr; m46; MT; MTLRP; MTLRPAP

Vector:pCMV6-Entry (PS100001)E. coli Selection:Kanamycin (25 ug/mL)

Cell Selection: Neomycin

ORF Nucleotide >MR227775 representing NM_001286405
Sequence: Red=Cloning site Blue=ORF Green=Tags(s)

TTTTGTAATACGACTCACTATAGGGCCGGCCGGGAATTCGTCGACTGGATCCGGTACCGAGGAGATCTGCC

GCCGCGATCGCC

GAGCTGGAGATCAGGAGGCGCCAGCTGACAAGTAACCACGGACAGGCC

ACGCGTACGCGGCCGCTCGAGCAGAAACTCATCTCAGAAGAGGATCTGGCAGCAAATGATATCCTGGATT

ACAAGGATGACGACGATAAGGTTTAA

Protein Sequence: >MR227775 representing NM_001286405

Red=Cloning site Green=Tags(s)

 ${\tt MLSSGTICSLLLLSMLWMDMAMAGSSFLSPEHQKAQQRKESKKPPAKLQPRALEGWLHPEDRGQAEETEE}$

 ${\tt ELEIRRRQLTSNHGQA}$

TRTRPLEQKLISEEDLAANDILDYKDDDDKV

Restriction Sites: Sgfl-Mlul



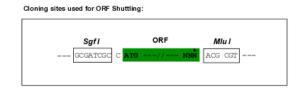
OriGene Technologies, Inc. 9620 Medical Center Drive, Ste 200

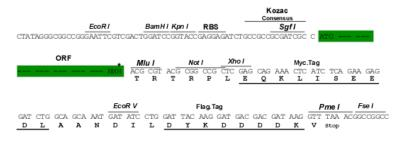
CN: techsupport@origene.cn

Rockville, MD 20850, US Phone: +1-888-267-4436 https://www.origene.com techsupport@origene.com EU: info-de@origene.com



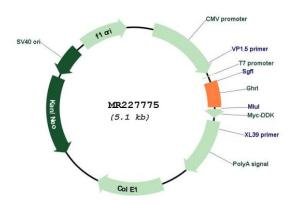
Cloning Scheme:





^{*} The last codon before the Stop codon of the ORF

Plasmid Map:



ACCN: NM_001286405

ORF Size: 258 bp

OTI Disclaimer: The molecular sequence of this clone aligns with the gene accession number as a point of

reference only. However, individual transcript sequences of the same gene can differ through naturally occurring variations (e.g. polymorphisms), each with its own valid existence. This clone is substantially in agreement with the reference, but a complete review of all prevailing

variants is recommended prior to use. More info

ORIGENE

OTI Annotation: This clone was engineered to express the complete ORF with an expression tag. Expression

varies depending on the nature of the gene.

Components: The ORF clone is ion-exchange column purified and shipped in a 2D barcoded Matrix tube

containing 10ug of transfection-ready, dried plasmid DNA (reconstitute with 100 ul of water).

Reconstitution Method: 1. Centrifuge at 5,000xg for 5min.

2. Carefully open the tube and add 100ul of sterile water to dissolve the DNA.

3. Close the tube and incubate for 10 minutes at room temperature.

4. Briefly vortex the tube and then do a quick spin (less than 5000xg) to concentrate the liquid

at the bottom.

5. Store the suspended plasmid at -20°C. The DNA is stable for at least one year from date of

shipping when stored at -20°C.

RefSeq: <u>NM 001286405.1</u>, <u>NP 001273334.1</u>

 RefSeq Size:
 401 bp

 RefSeq ORF:
 261 bp

 Locus ID:
 58991

 UniProt ID:
 Q9EQX0

 Cytogenetics:
 6 52.84 cM

MW: 10.2 kDa

Gene Summary: This gene encodes a preproprotein that undergoes proteolytic processing to yield two

bioactive peptides, ghrelin and obestatin. The hormone ghrelin plays a role in enhancing appetite and has numerous other biological functions that include stimulating the secretion of growth hormone (somatotropin) from the anterior pituitary gland. Obestatin is thought to be a hormone that functions in decreasing appetite. Mice lacking the encoded protein develop normally and exhibit no gross anatomical abnormalities. This gene encodes distinct

isoforms, some or all of which may undergo similar proteolytic processing. [provided by

RefSeq, Jul 2016]