

## **Product datasheet for MR227142**

## Dhh (NM\_007857) Mouse Tagged ORF Clone

## **Product data:**

**Product Type:** Expression Plasmids

**Product Name:** Dhh (NM\_007857) Mouse Tagged ORF Clone

Tag: Myc-DDK

Symbol: Dhh

Synonyms: C78960

Mammalian Cell Neomycin

Selection:


**Vector:** pCMV6-Entry (PS100001)

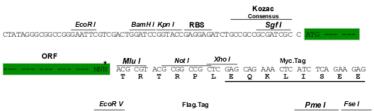
E. coli Selection: Kanamycin (25 ug/mL)

Restriction Sites: Sgfl-Mlul

**Cloning Scheme:** 

Cloning sites used for ORF Shuttling:





GAT CTG GCA GCA ANT GAT ATC CTG GAT TAC AGG GAT GAC GAC GAT AAG GTT TAA AACGGCCGGCCC

D L A A N D I L L D Y K D D D D K V stop

**ACCN:** NM\_007857

ORF Size: 1188 bp



**OriGene Technologies, Inc.** 9620 Medical Center Drive, Ste 200

CN: techsupport@origene.cn

Rockville, MD 20850, US Phone: +1-888-267-4436 https://www.origene.com techsupport@origene.com EU: info-de@origene.com

<sup>\*</sup> The last codon before the Stop codon of the ORF

ORÏGENE

**OTI Disclaimer:** The molecular sequence of this clone aligns with the gene accession number as a point of

reference only. However, individual transcript sequences of the same gene can differ through naturally occurring variations (e.g. polymorphisms), each with its own valid existence. This clone is substantially in agreement with the reference, but a complete review of all prevailing

variants is recommended prior to use. More info

**OTI Annotation:** This clone was engineered to express the complete ORF with an expression tag. Expression

varies depending on the nature of the gene.

**Components:** The ORF clone is ion-exchange column purified and shipped in a 2D barcoded Matrix tube

containing 10ug of transfection-ready, dried plasmid DNA (reconstitute with 100 ul of water).

**Reconstitution Method:** 1. Centrifuge at 5,000xg for 5min.

2. Carefully open the tube and add 100ul of sterile water to dissolve the DNA.

3. Close the tube and incubate for 10 minutes at room temperature.

4. Briefly vortex the tube and then do a quick spin (less than 5000xg) to concentrate the liquid

at the bottom.

5. Store the suspended plasmid at -20°C. The DNA is stable for at least one year from date of

shipping when stored at -20°C.

**RefSeq:** <u>NM 007857.5</u>

 RefSeq Size:
 2381 bp

 RefSeq ORF:
 1191 bp

 Locus ID:
 13363

 UniProt ID:
 Q61488

Cytogenetics: 15 55.05 cM

MW: 44 kDa

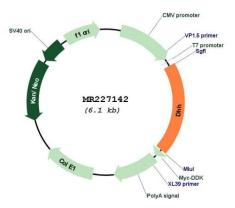
**Gene Summary:** Intercellular signal essential for a variety of patterning events during development. May

function as a spermatocyte survival factor in the testes. Essential for testes development.

[UniProtKB/Swiss-Prot Function]



## **Product images:**



Circular map for MR227142