

# **Product datasheet for MR227023L4**

### Gli1 (NM\_010296) Mouse Tagged Lenti ORF Clone

#### **Product data:**

**Product Type:** Expression Plasmids

**Product Name:** Gli1 (NM\_010296) Mouse Tagged Lenti ORF Clone

Tag: mGFP Symbol: Gli1

Synonyms: AV235269; Zfp-5; Zfp5

Mammalian Cell Puromycin

Selection:

**Vector:** pLenti-C-mGFP-P2A-Puro (PS100093)

E. coli Selection: Chloramphenicol (34 ug/mL)

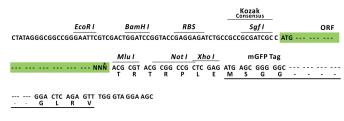
ORF Nucleotide The ORF insert of this clone is exactly the same as(MR227023).

Sequence:

Restriction Sites: Sgfl-Mlul

**Cloning Scheme:** 





<sup>\*</sup> The last codon before the Stop codon of the ORF

**ACCN:** NM\_010296

ORF Size: 3333 bp



**OriGene Technologies, Inc.** 9620 Medical Center Drive, Ste 200

CN: techsupport@origene.cn

Rockville, MD 20850, US Phone: +1-888-267-4436 https://www.origene.com techsupport@origene.com EU: info-de@origene.com

#### Gli1 (NM\_010296) Mouse Tagged Lenti ORF Clone - MR227023L4

**OTI Disclaimer:** The molecular sequence of this clone aligns with the gene accession number as a point of

> reference only. However, individual transcript sequences of the same gene can differ through naturally occurring variations (e.g. polymorphisms), each with its own valid existence. This clone is substantially in agreement with the reference, but a complete review of all prevailing

variants is recommended prior to use. More info

**OTI Annotation:** This clone was engineered to express the complete ORF with an expression tag. Expression

varies depending on the nature of the gene.

The ORF clone is ion-exchange column purified and shipped in a 2D barcoded Matrix tube Components:

containing 10ug of transfection-ready, dried plasmid DNA (reconstitute with 100 ul of water).

1. Centrifuge at 5,000xg for 5min. **Reconstitution Method:** 

2. Carefully open the tube and add 100ul of sterile water to dissolve the DNA.

3. Close the tube and incubate for 10 minutes at room temperature.

4. Briefly vortex the tube and then do a quick spin (less than 5000xg) to concentrate the liquid

at the bottom.

5. Store the suspended plasmid at -20°C. The DNA is stable for at least one year from date of

shipping when stored at -20°C.

RefSeq: NM 010296.2, NP 034426.2

RefSeq Size: 3662 bp RefSeq ORF: 3336 bp Locus ID: 14632 **UniProt ID:** P47806 Cytogenetics: 10 74.5 cM

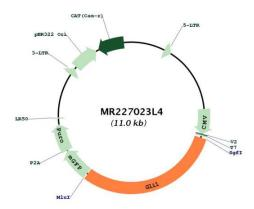
**Gene Summary:** Acts as a transcriptional activator. Binds to the DNA consensus sequence 5'-GACCACCCA-3'.

> Regulates the transcription of specific genes during normal development. Plays a role in craniofacial development and digital development, as well as development of the central nervous system and gastrointestinal tract. Mediates SHH signaling. Plays a role in cell

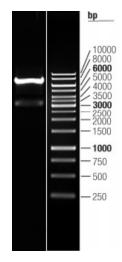
> proliferation and differentiation via its role in SHH signaling.[UniProtKB/Swiss-Prot Function]



## **Product images:**



Circular map for MR227023L4



Double digestion of MR227023L4 using Sgfl and Mlul