

Product datasheet for MR227006

Mpl (NM_001122949) Mouse Tagged ORF Clone

Product data:

Product Type: Expression Plasmids

Product Name: Mpl (NM_001122949) Mouse Tagged ORF Clone

Tag: Myc-DDK

Symbol: Mpl

Synonyms: c-mpl; CD110; hlb219; TPO-R

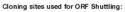
Mammalian Cell Neomycin

Selection:

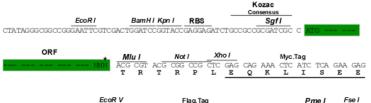
Vector:pCMV6-Entry (PS100001)E. coli Selection:Kanamycin (25 ug/mL)

Restriction Sites: Sgfl-Mlul

Cloning Scheme:







	ECOR V							Flag. Tag								Pme I		rse i
GAT	CTG	GCA	GCA	AAT	GAT	ATC	CTG	GAT	TAC	AAG	GAT	GAC	GAC	GAT	AAG	GTT	TAA	ACGGCCGGCC
D	L	A	A	N	D	I	L	D	Y	K	D	D	D	D	K	v	Stop	

^{*} The last codon before the Stop codon of the ORF

ACCN: NM_001122949

ORF Size: 1899 bp



OriGene Technologies, Inc. 9620 Medical Center Drive, Ste 200

CN: techsupport@origene.cn

Rockville, MD 20850, US Phone: +1-888-267-4436 https://www.origene.com techsupport@origene.com EU: info-de@origene.com



Mpl (NM_001122949) Mouse Tagged ORF Clone - MR227006

OTI Disclaimer: The molecular sequence of this clone aligns with the gene accession number as a point of

reference only. However, individual transcript sequences of the same gene can differ through naturally occurring variations (e.g. polymorphisms), each with its own valid existence. This clone is substantially in agreement with the reference, but a complete review of all prevailing

variants is recommended prior to use. More info

OTI Annotation: This clone was engineered to express the complete ORF with an expression tag. Expression

varies depending on the nature of the gene.

Components: The ORF clone is ion-exchange column purified and shipped in a 2D barcoded Matrix tube

containing 10ug of transfection-ready, dried plasmid DNA (reconstitute with 100 ul of water).

Reconstitution Method: 1. Centrifuge at 5,000xg for 5min.

2. Carefully open the tube and add 100ul of sterile water to dissolve the DNA.

3. Close the tube and incubate for 10 minutes at room temperature.

4. Briefly vortex the tube and then do a quick spin (less than 5000xg) to concentrate the liquid

at the bottom.

5. Store the suspended plasmid at -20°C. The DNA is stable for at least one year from date of

shipping when stored at -20°C.

RefSeq: <u>NM 001122949.2</u>, <u>NP 001116421.1</u>

RefSeq Size: 2938 bp
RefSeq ORF: 1902 bp
Locus ID: 17480
UniProt ID: Q08351

Cytogenetics: 4 54.61 cM

MW: 71 kDa

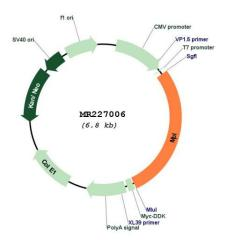
Gene Summary: Receptor for thrombopoietin that acts as a primary regulator of megakaryopoiesis and

platelet production. May represent a regulatory molecule specific for TPO-R-dependent

immune responses.[UniProtKB/Swiss-Prot Function]



Product images:



Circular map for MR227006