

Product datasheet for MR226614L4

Bdnf (NM_007540) Mouse Tagged Lenti ORF Clone

Product data:

Product Type: Expression Plasmids

Product Name: Bdnf (NM_007540) Mouse Tagged Lenti ORF Clone

Tag: mGFP
Symbol: Bdnf

Mammalian Cell Puromycin

Selection: Vector:

pLenti-C-mGFP-P2A-Puro (PS100093)

E. coli Selection: Chloramphenicol (34 ug/mL)

ORF Nucleotide The ORF insert of t

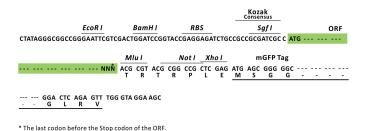
Sequence:

The ORF insert of this clone is exactly the same as(MR226614).

Restriction Sites: Sgfl-Mlul

Cloning Scheme:





ACCN: NM_007540

ORF Size: 771 bp



OriGene Technologies, Inc. 9620 Medical Center Drive, Ste 200

CN: techsupport@origene.cn

Rockville, MD 20850, US Phone: +1-888-267-4436 https://www.origene.com techsupport@origene.com EU: info-de@origene.com

Bdnf (NM_007540) Mouse Tagged Lenti ORF Clone - MR226614L4

OTI Disclaimer: The molecular sequence of this clone aligns with the gene accession number as a point of

reference only. However, individual transcript sequences of the same gene can differ through naturally occurring variations (e.g. polymorphisms), each with its own valid existence. This clone is substantially in agreement with the reference, but a complete review of all prevailing

variants is recommended prior to use. More info

OTI Annotation: This clone was engineered to express the complete ORF with an expression tag. Expression

varies depending on the nature of the gene.

Components: The ORF clone is ion-exchange column purified and shipped in a 2D barcoded Matrix tube

containing 10ug of transfection-ready, dried plasmid DNA (reconstitute with 100 ul of water).

Reconstitution Method: 1. Centrifuge at 5,000xg for 5min.

2. Carefully open the tube and add 100ul of sterile water to dissolve the DNA.

3. Close the tube and incubate for 10 minutes at room temperature.

4. Briefly vortex the tube and then do a quick spin (less than 5000xg) to concentrate the liquid

at the bottom.

5. Store the suspended plasmid at -20°C. The DNA is stable for at least one year from date of

shipping when stored at -20°C.

Note: Plasmids are not sterile. For experiments where strict sterility is required, filtration with

0.22um filter is required.

RefSeq: <u>NM 007540.4</u>, <u>NP 031566.4</u>

RefSeq Size: 4302 bp
RefSeq ORF: 774 bp
Locus ID: 12064

Cytogenetics: 2 56.63 cM

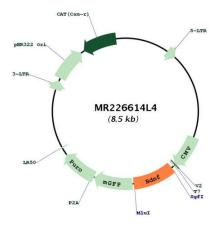
Gene Summary: The protein encoded by this gene is a member of the nerve growth factor family. It is involved

in the growth, differentiation and survival of specific types of developing neurons both in the central nervous system (CNS) and the peripheral nervous system. It is also involved in regulating synaptic plasticity in the CNS. Expression of a similar gene in human is reduced in both Alzheimer's and Huntington disease patients. Alternative splicing results in multiple transcript variants encoding different isoforms that may undergo similar processing to

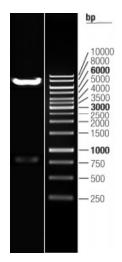
generate mature protein. [provided by RefSeq, Oct 2015]



Product images:



Circular map for MR226614L4



Double digestion of MR226614L4 using Sgfl and Mlul $\,$