

Product datasheet for MR226109L4

9620 Medical Center Drive, Ste 200 Rockville, MD 20850, US Phone: +1-888-267-4436 https://www.origene.com

OriGene Technologies, Inc.

techsupport@origene.com
EU: info-de@origene.com
CN: techsupport@origene.cn

Rtn4 (NM_024226) Mouse Tagged Lenti ORF Clone

Product data:

Product Type: Expression Plasmids

Product Name: Rtn4 (NM_024226) Mouse Tagged Lenti ORF Clone

Tag: mGFP Symbol: Rtn4

Synonyms: 1110020G17Rik; AA407876; AA409940; AA960376; ASY; C130026I10Rik; mKIAA0886;

mKIAA4153; NgA

Mammalian Cell

Selection:

Puromycin

Vector: pLenti-C-mGFP-P2A-Puro (PS100093)

E. coli Selection: Chloramphenicol (34 ug/mL)

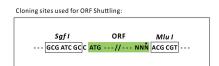
ORF Nucleotide


The ORF insert of this clone is exactly the same as(MR226109).

Sequence:

Restriction Sites: Sgfl-Mlul

Cloning Scheme:



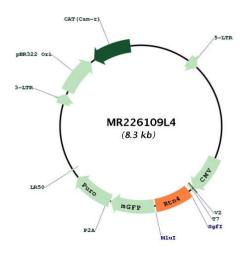


^{*} The last codon before the Stop codon of the ORF.





Plasmid Map:



ACCN: NM_024226

ORF Size: 597 bp

OTI Disclaimer: The molecular sequence of this clone aligns with the gene accession number as a point of

reference only. However, individual transcript sequences of the same gene can differ through naturally occurring variations (e.g. polymorphisms), each with its own valid existence. This clone is substantially in agreement with the reference, but a complete review of all prevailing

variants is recommended prior to use. More info

OTI Annotation: This clone was engineered to express the complete ORF with an expression tag. Expression

varies depending on the nature of the gene.

Components: The ORF clone is ion-exchange column purified and shipped in a 2D barcoded Matrix tube

containing 10ug of transfection-ready, dried plasmid DNA (reconstitute with 100 ul of water).

Reconstitution Method: 1. Centrifuge at 5,000xg for 5min.

2. Carefully open the tube and add 100ul of sterile water to dissolve the DNA.

3. Close the tube and incubate for 10 minutes at room temperature.

4. Briefly vortex the tube and then do a quick spin (less than 5000xg) to concentrate the liquid

at the bottom.

5. Store the suspended plasmid at -20°C. The DNA is stable for at least one year from date of

shipping when stored at -20°C.

RefSeq: <u>NM 024226.4</u>, <u>NP 077188.1</u>

RefSeq Size:3271 bpRefSeq ORF:600 bpLocus ID:68585



Rtn4 (NM_024226) Mouse Tagged Lenti ORF Clone - MR226109L4

UniProt ID: Q99P72
Cytogenetics: 11 A3.3

Gene Summary: Required to induce the formation and stabilization of endoplasmic reticulum (ER) tubules.

They regulate membrane morphogenesis in the ER by promoting tubular ER production. They

influence nuclear envelope expansion, nuclear pore complex formation and proper localization of inner nuclear membrane proteins. However each isoform have specific functions mainly depending on their tissue expression specificities.[UniProtKB/Swiss-Prot

Function]