

Product datasheet for MR224650L4

OriGene Technologies, Inc.

9620 Medical Center Drive, Ste 200 Rockville, MD 20850, US Phone: +1-888-267-4436 https://www.origene.com techsupport@origene.com EU: info-de@origene.com CN: techsupport@origene.cn

Mtus1 (NM_001005865) Mouse Tagged Lenti ORF Clone

Product data:

Product Type: Expression Plasmids

Product Name: Mtus1 (NM_001005865) Mouse Tagged Lenti ORF Clone

Tag: mGFP Symbol: Mtus1

Synonyms: Al481402; ATBP135; Atip1; B430010I23Rik; B430305I03Rik; C85752; Cctsg1-440; MD44;

mKIAA1288; MTSG1

Mammalian Cell

Selection:

Puromycin

Vector: pLenti-C-mGFP-P2A-Puro (PS100093)

E. coli Selection: Chloramphenicol (34 ug/mL)

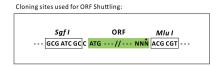
ORF Nucleotide

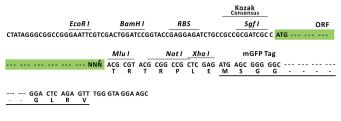
The ORF insert of this clone is exactly the same as(MR224650).

Sequence:

Restriction Sites: Sgfl-Mlul

Cloning Scheme:





^{*} The last codon before the Stop codon of the ORF.

ACCN: NM 001005865

ORF Size: 1320 bp





Mtus1 (NM_001005865) Mouse Tagged Lenti ORF Clone - MR224650L4

OTI Disclaimer: The molecular sequence of this clone aligns with the gene accession number as a point of

reference only. However, individual transcript sequences of the same gene can differ through naturally occurring variations (e.g. polymorphisms), each with its own valid existence. This clone is substantially in agreement with the reference, but a complete review of all prevailing

variants is recommended prior to use. More info

OTI Annotation: This clone was engineered to express the complete ORF with an expression tag. Expression

varies depending on the nature of the gene.

Components: The ORF clone is ion-exchange column purified and shipped in a 2D barcoded Matrix tube

containing 10ug of transfection-ready, dried plasmid DNA (reconstitute with 100 ul of water).

Reconstitution Method: 1. Centrifuge at 5,000xg for 5min.

2. Carefully open the tube and add 100ul of sterile water to dissolve the DNA.

3. Close the tube and incubate for 10 minutes at room temperature.

4. Briefly vortex the tube and then do a quick spin (less than 5000xg) to concentrate the liquid

at the bottom.

5. Store the suspended plasmid at -20°C. The DNA is stable for at least one year from date of

shipping when stored at -20°C.

RefSeq: <u>NM 001005865.3</u>, <u>NP 001005865.2</u>

RefSeq Size: 4153 bp
RefSeq ORF: 1323 bp
Locus ID: 102103
UniProt ID: Q5HZI1
Cytogenetics: 8 A4

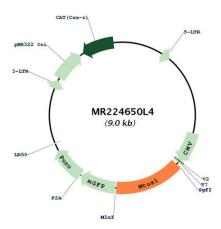
Gene Summary: Cooperates with AGTR2 to inhibit ERK2 activation and cell proliferation. May be required for

AGTR2 cell surface expression. Together with PTPN6, induces UBE2V2 expression upon

angiotensin-II stimulation.[UniProtKB/Swiss-Prot Function]



Product images:



Circular map for MR224650L4