

Product datasheet for MR223721L3

OriGene Technologies, Inc.

9620 Medical Center Drive, Ste 200 Rockville, MD 20850, US Phone: +1-888-267-4436 https://www.origene.com techsupport@origene.com EU: info-de@origene.com CN: techsupport@origene.cn

Pdzrn3 (NM_018884) Mouse Tagged Lenti ORF Clone

Product data:

Product Type: Expression Plasmids

Product Name: Pdzrn3 (NM_018884) Mouse Tagged Lenti ORF Clone

Tag: Myc-DDK
Symbol: Pdzrn3

Synonyms: 1110020C07Rik; Al429718; AL023082; LNX3; SEMACAP3; Semcap3

Mammalian Cell Puromycin

Selection:

Vector:

pLenti-C-Myc-DDK-P2A-Puro (PS100092)

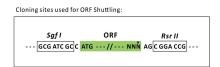
E. coli Selection: Chloramphenicol (34 ug/mL)

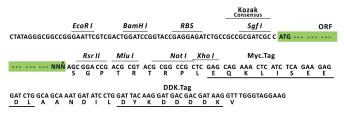
ORF Nucleotide The ORF insert of this clone is exactly the same as(MR223721).

Sequence:

Sgfl-RsrII

Restriction Sites: Cloning Scheme:





^{*} The last codon before the Stop codon of the ORF.

ACCN: NM_018884

ORF Size: 3189 bp





Pdzrn3 (NM_018884) Mouse Tagged Lenti ORF Clone - MR223721L3

OTI Disclaimer: The molecular sequence of this clone aligns with the gene accession number as a point of

reference only. However, individual transcript sequences of the same gene can differ through naturally occurring variations (e.g. polymorphisms), each with its own valid existence. This clone is substantially in agreement with the reference, but a complete review of all prevailing

variants is recommended prior to use. More info

OTI Annotation: This clone was engineered to express the complete ORF with an expression tag. Expression

varies depending on the nature of the gene.

Components: The ORF clone is ion-exchange column purified and shipped in a 2D barcoded Matrix tube

containing 10ug of transfection-ready, dried plasmid DNA (reconstitute with 100 ul of water).

Reconstitution Method: 1. Centrifuge at 5,000xg for 5min.

2. Carefully open the tube and add 100ul of sterile water to dissolve the DNA.

3. Close the tube and incubate for 10 minutes at room temperature.

4. Briefly vortex the tube and then do a quick spin (less than 5000xg) to concentrate the liquid

at the bottom.

5. Store the suspended plasmid at -20°C. The DNA is stable for at least one year from date of

shipping when stored at -20°C.

RefSeq: <u>NM 018884.2</u>, <u>NP 061372.2</u>

 RefSeq Size:
 4106 bp

 RefSeq ORF:
 3192 bp

 Locus ID:
 55983

 UniProt ID:
 Q69ZS0

 Cytogenetics:
 6 D3

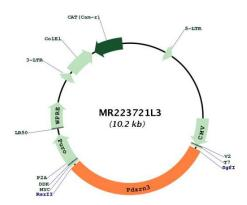
Gene Summary: E3 ubiquitin-protein ligase. Plays an important role in regulating the surface level of MUSK on

myotubes. Mediates the ubiquitination of MUSK, promoting its endocytosis and lysosomal degradation. Might contribute to terminal myogenic differentiation. [UniProtKB/Swiss-Prot

Function]



Product images:



Circular map for MR223721L3