

Product datasheet for MR223539L3

OriGene Technologies, Inc.

9620 Medical Center Drive, Ste 200 Rockville, MD 20850, US Phone: +1-888-267-4436 https://www.origene.com techsupport@origene.com EU: info-de@origene.com CN: techsupport@origene.cn

Slc22a8 (NM_001164634) Mouse Tagged Lenti ORF Clone

Product data:

Product Type: Expression Plasmids

Product Name: Slc22a8 (NM_001164634) Mouse Tagged Lenti ORF Clone

Tag: Myc-DDK
Symbol: Slc22a8
Synonyms: Oat3; Roct

Mammalian Cell Puromycin

Selection:

Vector: pLenti-C-Myc-DDK-P2A-Puro (PS100092)

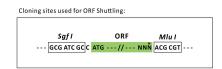
E. coli Selection: Chloramphenicol (34 ug/mL)

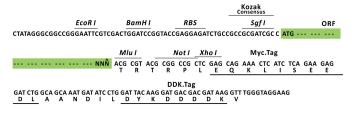
ORF Nucleotide The ORF insert of this clone is exactly the same as(MR223539).

Sequence:

Restriction Sites: Sgfl-Mlul

Cloning Scheme:





^{*} The last codon before the Stop codon of the ORF.

ACCN: NM_001164634

ORF Size: 1611 bp





Slc22a8 (NM_001164634) Mouse Tagged Lenti ORF Clone - MR223539L3

OTI Disclaimer: The molecular sequence of this clone aligns with the gene accession number as a point of

reference only. However, individual transcript sequences of the same gene can differ through naturally occurring variations (e.g. polymorphisms), each with its own valid existence. This clone is substantially in agreement with the reference, but a complete review of all prevailing

variants is recommended prior to use. More info

OTI Annotation: This clone was engineered to express the complete ORF with an expression tag. Expression

varies depending on the nature of the gene.

Components: The ORF clone is ion-exchange column purified and shipped in a 2D barcoded Matrix tube

containing 10ug of transfection-ready, dried plasmid DNA (reconstitute with 100 ul of water).

Reconstitution Method: 1. Centrifuge at 5,000xg for 5min.

2. Carefully open the tube and add 100ul of sterile water to dissolve the DNA.

3. Close the tube and incubate for 10 minutes at room temperature.

4. Briefly vortex the tube and then do a quick spin (less than 5000xg) to concentrate the liquid

at the bottom.

5. Store the suspended plasmid at -20°C. The DNA is stable for at least one year from date of

shipping when stored at -20°C.

RefSeq: <u>NM 001164634.1</u>, <u>NP 001158106.1</u>

 RefSeq Size:
 3415 bp

 RefSeq ORF:
 1614 bp

 Locus ID:
 19879

 UniProt ID:
 088909

 Cytogenetics:
 19 A

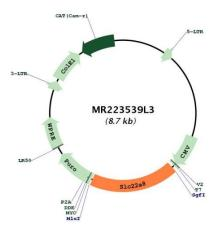
Gene Summary: Plays an important role in the excretion/detoxification of endogenous and exogenous organic

anions, especially from the brain and kidney. Mediates the uptake of p-amino-hippurate (PAH) and estron sulfate (ES). Also mediates uptake of several organic compounds such as prostaglandin E(2), prostaglandin F(2-alpha), allopurinol, 6-mercaptopurine (6-MP), 5-

fluorouracil (5-FU), and L-carnitine.[UniProtKB/Swiss-Prot Function]



Product images:



Circular map for MR223539L3