

## Product datasheet for MR222874L3

## OriGene Technologies, Inc.

9620 Medical Center Drive, Ste 200 Rockville, MD 20850, US Phone: +1-888-267-4436 https://www.origene.com techsupport@origene.com EU: info-de@origene.com CN: techsupport@origene.cn

## Cacnb3 (NM\_001044741) Mouse Tagged Lenti ORF Clone

#### **Product data:**

**Product Type:** Expression Plasmids

**Product Name:** Cacnb3 (NM\_001044741) Mouse Tagged Lenti ORF Clone

Tag: Myc-DDK
Symbol: Cacnb3

Synonyms: Beta3; Ca(v)beta3; CAB3; Cchb3

Mammalian Cell Puromycin

Selection:

**Vector:** pLenti-C-Myc-DDK-P2A-Puro (PS100092)

E. coli Selection: Chloramphenicol (34 ug/mL)

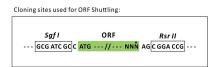
ORF Nucleotide The ORF insert of this clone

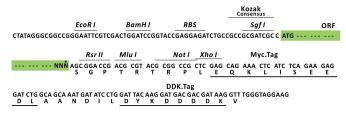
Sequence:

The ORF insert of this clone is exactly the same as(MR222874).

**Restriction Sites:** Sgfl-Rsrll

**Cloning Scheme:** 





st The last codon before the Stop codon of the ORF.

**ACCN:** NM\_001044741

ORF Size: 1449 bp





### Cacnb3 (NM\_001044741) Mouse Tagged Lenti ORF Clone - MR222874L3

**OTI Disclaimer:** The molecular sequence of this clone aligns with the gene accession number as a point of

reference only. However, individual transcript sequences of the same gene can differ through naturally occurring variations (e.g. polymorphisms), each with its own valid existence. This clone is substantially in agreement with the reference, but a complete review of all prevailing

variants is recommended prior to use. More info

**OTI Annotation:** This clone was engineered to express the complete ORF with an expression tag. Expression

varies depending on the nature of the gene.

**Components:** The ORF clone is ion-exchange column purified and shipped in a 2D barcoded Matrix tube

containing 10ug of transfection-ready, dried plasmid DNA (reconstitute with 100 ul of water).

**Reconstitution Method:** 1. Centrifuge at 5,000xg for 5min.

2. Carefully open the tube and add 100ul of sterile water to dissolve the DNA.

3. Close the tube and incubate for 10 minutes at room temperature.

4. Briefly vortex the tube and then do a quick spin (less than 5000xg) to concentrate the liquid

at the bottom.

5. Store the suspended plasmid at -20°C. The DNA is stable for at least one year from date of

shipping when stored at -20°C.

RefSeq: <u>NM 001044741.1</u>, <u>NP 001038206.1</u>

RefSeq Size: 2688 bp
RefSeq ORF: 1452 bp
Locus ID: 12297

Cytogenetics: 15 54.64 cM

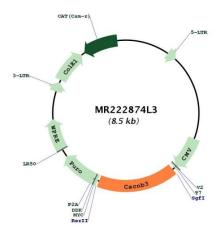
**Gene Summary:** Regulatory subunit of the voltage-gated calcium channel that gives rise to L-type calcium

currents (PubMed:24751537). Increases CACNA1B peak calcium current and shifts the voltage dependencies of channel activation and inactivation (By similarity). Increases CACNA1C peak calcium current and shifts the voltage dependencies of channel activation and inactivation (By

similarity).[UniProtKB/Swiss-Prot Function]



# **Product images:**



Circular map for MR222874L3