

## **Product datasheet for MR222499L2**

## Phone: +1-888-267-4436 https://www.origene.com techsupport@origene.com

Rockville, MD 20850, US

**OriGene Technologies, Inc.** 9620 Medical Center Drive, Ste 200

EU: info-de@origene.com CN: techsupport@origene.cn

# Pdcd1lg2 (NM\_021396) Mouse Tagged Lenti ORF Clone

#### **Product data:**

**Product Type:** Expression Plasmids

Product Name: Pdcd1lg2 (NM\_021396) Mouse Tagged Lenti ORF Clone

Tag: mGFP

Symbol: Pdcd1lg2

Synonyms: B7-DC; Btdc; F730015O22Rik; PD-L2

Mammalian Cell None

Selection:

**Vector:** pLenti-C-mGFP (PS100071)

E. coli Selection: Chloramphenicol (34 ug/mL)

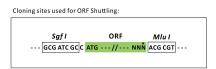
**ORF Nucleotide** 

The ORF insert of this clone is exactly the same as(MR222499).

Sequence:

**Restriction Sites:** Sgfl-Mlul

**Cloning Scheme:** 





 $<sup>\</sup>ensuremath{^*}$  The last codon before the Stop codon of the ORF.

**ACCN:** NM\_021396

ORF Size: 741 bp





#### Pdcd1lg2 (NM\_021396) Mouse Tagged Lenti ORF Clone - MR222499L2

**OTI Disclaimer:** The molecular sequence of this clone aligns with the gene accession number as a point of

reference only. However, individual transcript sequences of the same gene can differ through naturally occurring variations (e.g. polymorphisms), each with its own valid existence. This clone is substantially in agreement with the reference, but a complete review of all prevailing

variants is recommended prior to use. More info

**OTI Annotation:** This clone was engineered to express the complete ORF with an expression tag. Expression

varies depending on the nature of the gene.

**Components:** The ORF clone is ion-exchange column purified and shipped in a 2D barcoded Matrix tube

containing 10ug of transfection-ready, dried plasmid DNA (reconstitute with 100 ul of water).

**Reconstitution Method:** 1. Centrifuge at 5,000xg for 5min.

2. Carefully open the tube and add 100ul of sterile water to dissolve the DNA.

3. Close the tube and incubate for 10 minutes at room temperature.

4. Briefly vortex the tube and then do a quick spin (less than 5000xg) to concentrate the liquid

at the bottom.

5. Store the suspended plasmid at -20°C. The DNA is stable for at least one year from date of

shipping when stored at -20°C.

RefSeq: <u>NM 021396.2</u>, <u>NP 067371.1</u>

RefSeq Size: 3415 bp
RefSeq ORF: 744 bp
Locus ID: 58205
UniProt ID: Q9WUL5
Cytogenetics: 19 C1

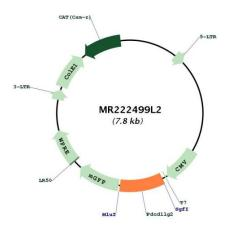
**Gene Summary:** Involved in the costimulatory signal essential for T-cell proliferation and IFNG production in a

PDCD1-independent manner. Interaction with PDCD1 inhibits T-cell proliferation by blocking

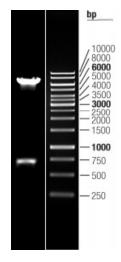
cell cycle progression and cytokine production.[UniProtKB/Swiss-Prot Function]



## **Product images:**



Circular map for MR222499L2



Double digestion of MR222499L2 using Sgfl and Mlul