

## **Product datasheet for MR222238**

## Flot2 (NM\_001040403) Mouse Tagged ORF Clone

### **Product data:**

**Product Type:** Expression Plasmids

**Product Name:** Flot2 (NM\_001040403) Mouse Tagged ORF Clone

Tag: Myc-DDK

Symbol: Flot2

Synonyms: Al573412; Esa; reggie-2

Mammalian Cell Neomycin


Selection:

**Vector:** pCMV6-Entry (PS100001)


**E. coli Selection:** Kanamycin (25 ug/mL)

**Restriction Sites:** Sgfl-Mlul

Cloning Scheme:







	ECOR V							Flag. Tag								Pme I		rse i
GAT	CTG	GCA	GCA	AAT	GAT	ATC	CTG	GAT	TAC	AAG	GAT	GAC	GAC	GAT	AAG	GTT	TAA	ACGGCCGGCC
D	L	A	A	N	D	I	L	D	Y	K	D	D	D	D	K	v	Stop	

<sup>\*</sup> The last codon before the Stop codon of the ORF

**ACCN:** NM\_001040403

ORF Size: 1284 bp

**OriGene Technologies, Inc.** 9620 Medical Center Drive, Ste 200

CN: techsupport@origene.cn

Rockville, MD 20850, US Phone: +1-888-267-4436 https://www.origene.com techsupport@origene.com EU: info-de@origene.com

#### Flot2 (NM\_001040403) Mouse Tagged ORF Clone - MR222238

**OTI Disclaimer:** The molecular sequence of this clone aligns with the gene accession number as a point of

reference only. However, individual transcript sequences of the same gene can differ through naturally occurring variations (e.g. polymorphisms), each with its own valid existence. This clone is substantially in agreement with the reference, but a complete review of all prevailing

variants is recommended prior to use. More info

**OTI Annotation:** This clone was engineered to express the complete ORF with an expression tag. Expression

varies depending on the nature of the gene.

**Components:** The ORF clone is ion-exchange column purified and shipped in a 2D barcoded Matrix tube

containing 10ug of transfection-ready, dried plasmid DNA (reconstitute with 100 ul of water).

**Reconstitution Method:** 1. Centrifuge at 5,000xg for 5min.

2. Carefully open the tube and add 100ul of sterile water to dissolve the DNA.

3. Close the tube and incubate for 10 minutes at room temperature.

4. Briefly vortex the tube and then do a quick spin (less than 5000xg) to concentrate the liquid

at the bottom.

5. Store the suspended plasmid at -20°C. The DNA is stable for at least one year from date of

shipping when stored at -20°C.

RefSeq: <u>NM 001040403.2</u>

 RefSeq Size:
 2627 bp

 RefSeq ORF:
 1287 bp

 Locus ID:
 14252

 UniProt ID:
 Q60634

Cytogenetics: 11 46.74 cM

MW: 47.5 kDa

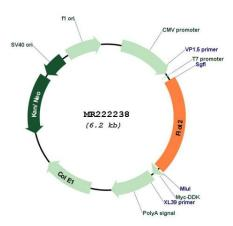
**Gene Summary:** May act as a scaffolding protein within caveolar membranes, functionally participating in

formation of caveolae or caveolae-like vesicles. May be involved in epidermal cell adhesion

and epidermal structure and function.[UniProtKB/Swiss-Prot Function]



# **Product images:**



Circular map for MR222238